

Business Results

Second Quarter of Fiscal Year Ending March 31, 2016

November 5, 2015 Minebea Co., Ltd.



1. Financial Results

2. Policy and Strategy



Financial Results

Hiromi Yoda Managing Executive Officer

2

Summary of Consolidated Business Results for 1H



1H net sales hit new record high 1H operating income hits new first half record high

(Milliana of you)	FY ended Mar. '15	FY ending Mar. '16	Change	Change 1H of FY ending Ma	
(Millions of yen)	1H	1H	YoY	July Forecast	Vs. Forecast
Net sales	216,557	295,554	+36%	294,500	100%
Operating income	24,761	27,417	+11%	28,900	95%
Ordinary income	24,635	23,326	-5%	28,400	82%
Net income	17,817	17,758	0%	22,200	80%
Net income per share (yen)	47.69	47.49	0%	59.37	80%

Foreign exchange rates	1H of FY Mar. '15	1H of FY Mar. '16
US\$	¥102.53	¥121.77
Euro	¥139.10	¥134.55
Thai Baht	¥3.18	¥3.59
Chinese RMB	¥16.50	¥19.52

1H July Assumption
¥119.49
¥131.37
¥3.63
¥19.40

Summary of Consolidated Business Results for 2Q



2Q net sales hit new quarterly record high Highest 2Q operating income ever

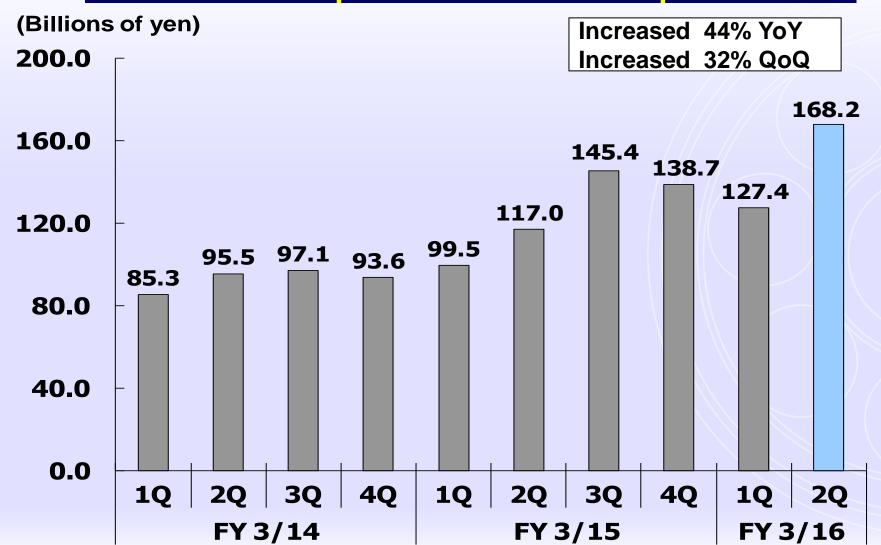
(Millions of yen)	FY ended Mar. '15	FY er Mar.	nding . '16	Change		
(Timons of year)	2Q	1Q	2Q	YoY	QoQ	
Net sales	117,025	127,391	168,162	+44%	+32%	
Operating income	14,237	12,512	14,905	+5%	+19%	
Ordinary income	14,162	12,872	10,453	-26%	-19%	
Net income	10,985	10,058	7,700	-30%	-23%	
Net income per share (yen)	29.40	26.90	20.59	-30%	-23%	

Foreign exchange rates	2Q of FY Mar. '15	1Q of FY Mar. '16	2Q of FY Mar. '16
US\$	¥102.65	¥120.97	¥122.56
Euro	¥137.62	¥132.74	¥136.35
Thai Baht	¥3.20	¥3.66	¥3.51
Chinese RMB	¥16.60	¥19.49	¥19.55





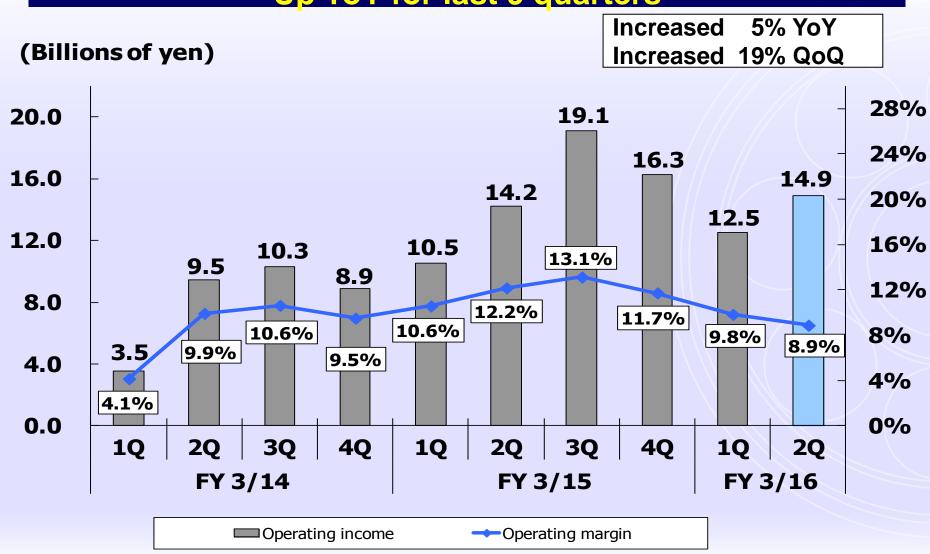
Net sales hit new record high Net sales up YoY for the last 14 quarters







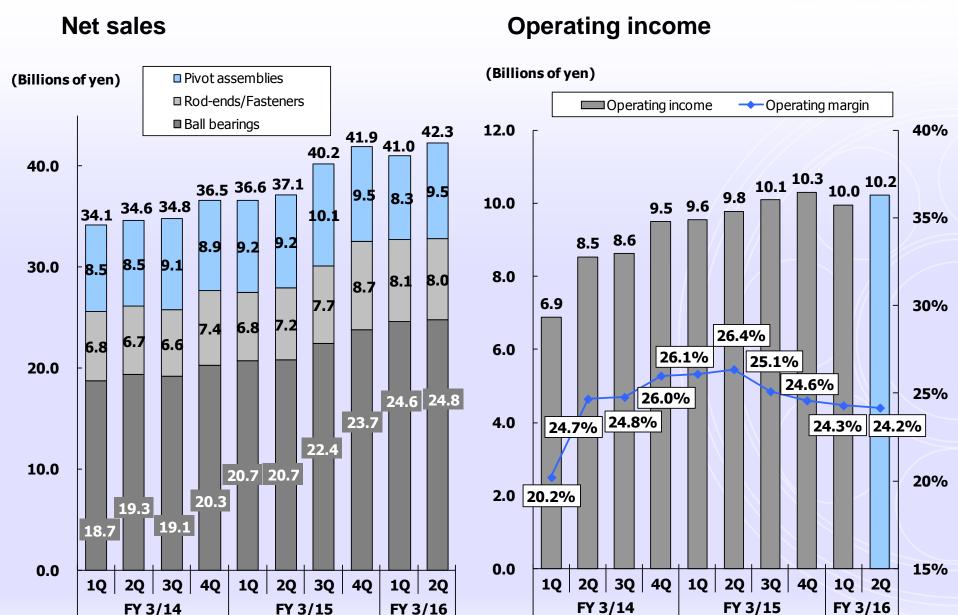
Operating income hits new second quarter record high **Up YoY for last 9 quarters**



Machined Components Business



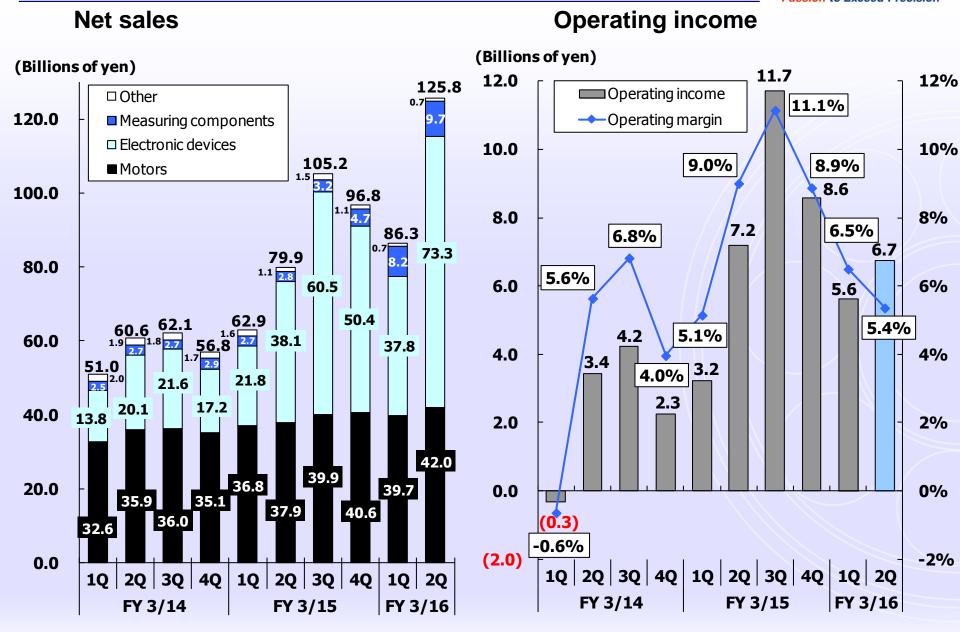




*Due to minor changes in segment classification from FY3/16, FY3/15 numbers are also adjusted for comparison. November 5, 2015

Electronic Devices & Components Business Quarterly Minebea

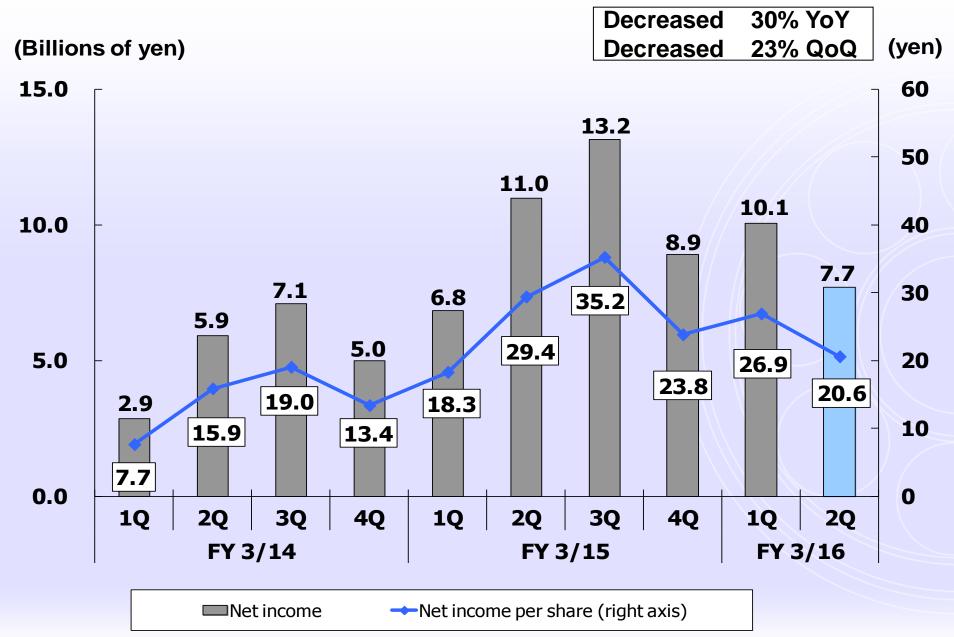




*Due to minor changes in segment classification from FY3/16, FY3/15 numbers are also adjusted for comparison. November 5, 2015

Net Income

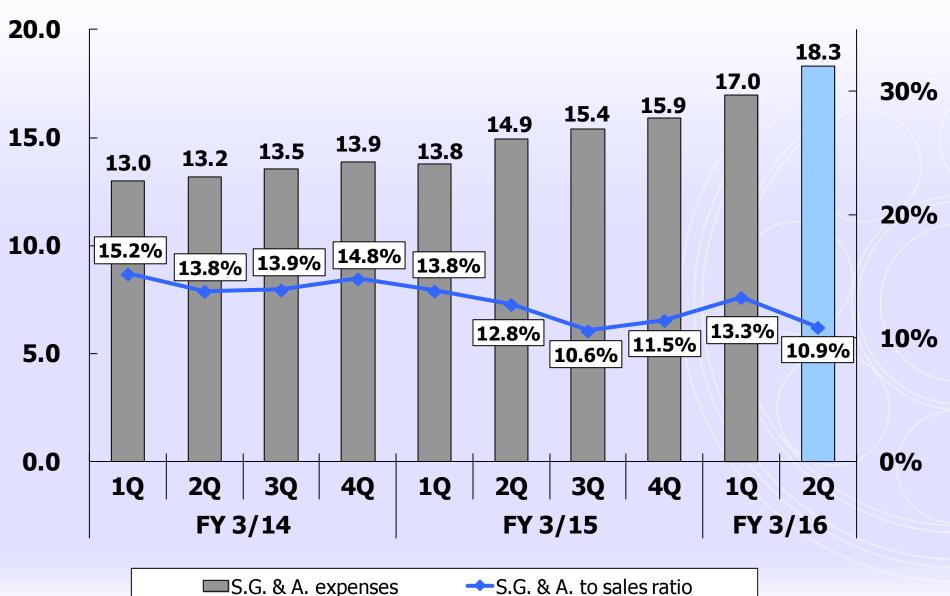




S.G. & A. Expenses



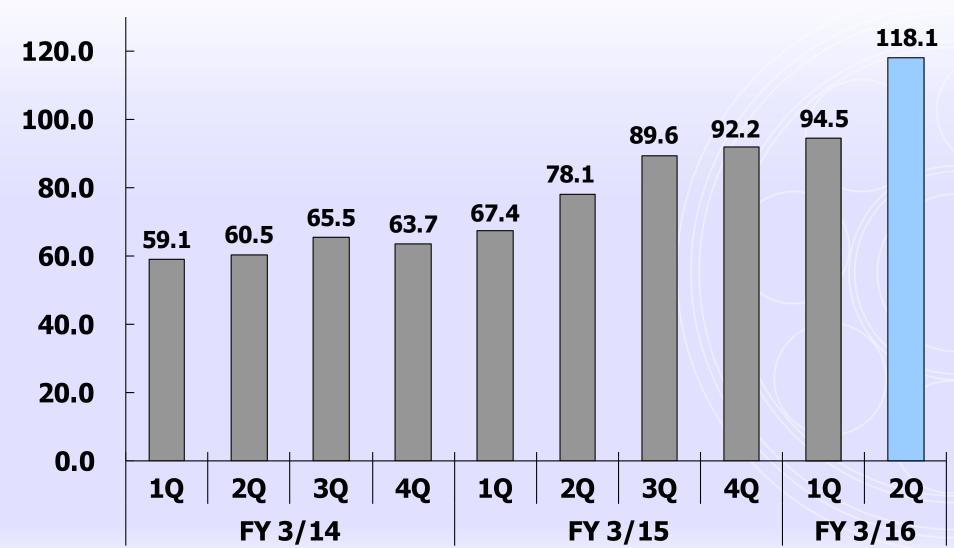
(Billions of yen)







(Billions of yen)

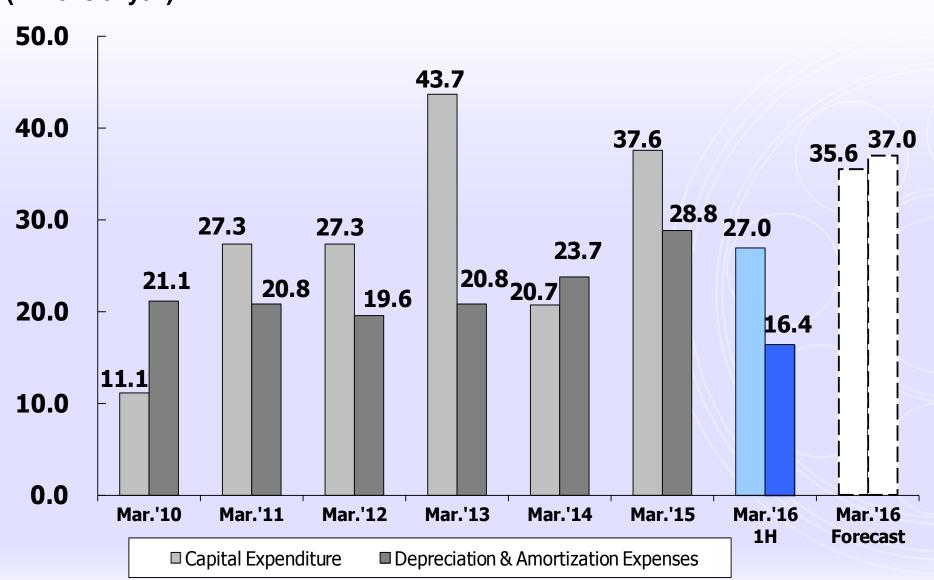


Capital Expenditure & Depreciation





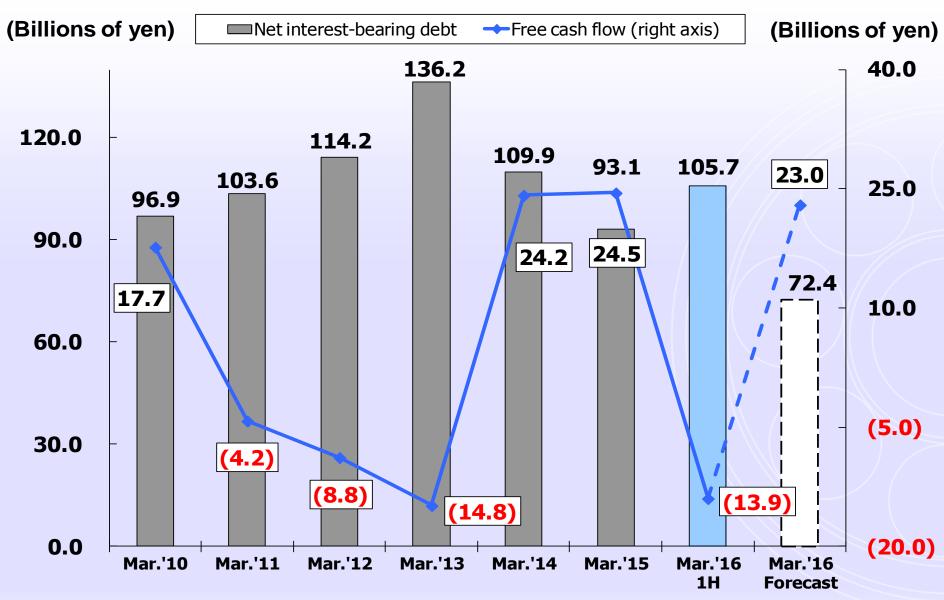
(Billions of yen)



Net Interest-Bearing Debt

Yearly





Net interest-bearing debt = Interest-bearing debt - Cash and cash equivalents Free Cash Flow = CF from operating activities + CF from investing activities

Forecast for Fiscal Year Ending March 31, 2016



Sales and profits set to reach new record highs

(Millions of yen)	FY ended Mar. '15	Fiscal Year ending Mar. '16					
(Millions of yell)	Full Year	∵. 1H	2H Revised Forecast	Full Year Revised Forecast	YoY	2H July Forecast	Full Year July Forecast
Net sales	500,676	295,554	384,446	680,000	+36%	355,500	650,000
Operating income	60,101	27,417	38,583	66,000	+10%	38,600	67,500
Ordinary income	60,140	23,326	39,174	62,500	+4%	38,100	66,500
Net income	39,887	17,758	30,242	48,000	+20%	27,800	50,000
Net income per share (yen)	106.73	47.49	80.85	128.34	+20%	74.35	133.72

Foreign exchange rates	Mar. '15 Full Year	1H	2H Assumption	Full Year Assumption
US\$	¥109.19	¥121.77	¥121.00	¥121.39
Euro	¥139.38	¥134.55	¥136.00	¥135.28
Thai Baht	¥3.37	¥3.59	¥3.38	¥3.49
Chinese RMB	¥17.60	¥19.52	¥19.00	¥19.26

2H July Assumption	Full Year July Assumption
¥118.00	¥118.74
¥130.00	¥130.69
¥3.60	¥3.62
¥19.30	¥19.35

Forecast for Business Segment



(Millions of yon)	FY ended Mar. '15	FY ending Mar. '16					
(Millions of yen)	Full Year	1H	2H Revised Forecast	Full Year Revised Forecast	YoY	2H July Forecast	Full Year July Forecast
Net sales	500,676	295,554	384,446	680,000	+36%	355,500	650,000
Machined components	155,785	83,247	84,753	168,000	+8%	86,000	170,000
Electronic devices and components	344,724	212,064	299,236	511,300	+48%	269,100	479,300
Other	166	242	458	700	X 4.2	400	700
Operating income	60,101	27,417	38,583	66,000	+10%	38,600	67,500
Machined components	39,722	20,175	21,825	42,000	+6%	21,300	42,600
Electronic devices and components	30,747	12,349	22,651	35,000	+14%	23,050	36,600
Other	-28	24	-224	-200	X 7.1	-150	-500
Adjustment	-10,340	-5,130	-5,670	-10,800	+4%	-5,600	-11,200

^{*}Due to minor changes in segment classification from FY3/16, FY3/15 and initial forecast numbers are also adjusted for comparison.

November 5, 2015 15



Minebea Passion to Exceed Precision

Policy and Strategy

November 5, 2015

Yoshihisa Kainuma

Representative Director,
President and Chief Executive Officer

Table of Contents



- Current Performance and Minebea Share Price
- Our View on Current Market Conditions
- Our View on Future Business Risks
- Unforeseen Factors behind First Half Performance
- Outlook for this Fiscal Year
- Future Developments (New Products)

November 5, 2015

Current Performance and Minebea Share Price - 1



Net sales and operating income continues to hit first half record highs!

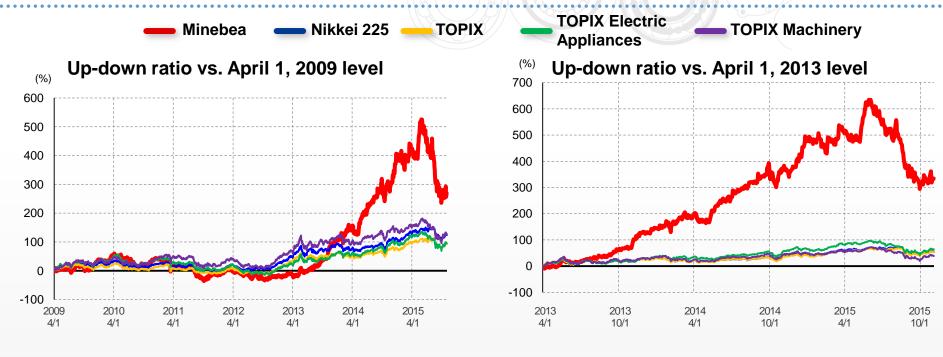
(Milliana of you)	FY ended Mar. '15	FY ending Mar. '16	Change 1H of FY ending N		ling Mar. '16
(Millions of yen)	1H	1H	YoY	July Forecast	Vs. Forecast
Net sales	216,557	295,554	+36%	294,500	100%
Operating income	24,761	27,417	+11%	28,900	95%
Ordinary income	24,635	23,326	-5%	28,400	82%
Net income	17,817	17,758	0%	22,200	80%
Net income per share (yen)	47.69	47.49	0%	59.37	80%

Foreign exchange rates	1H of FY Mar. '15	1H of FY Mar. '16
US\$	¥102.53	¥121.77
Euro	¥139.10	¥134.55
Thai Baht	¥3.18	¥3.59
Chinese RMB	¥16.50	¥19.52

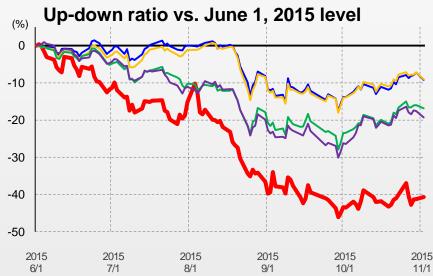
1H July Assumption
¥119.49
¥131.37
¥3.63
¥19.40

Current Performance and Minebea Share Price - 2









November 5, 2015

Our View on Current Market Conditions



1

Current Chinese economy and automobile/smartphone markets

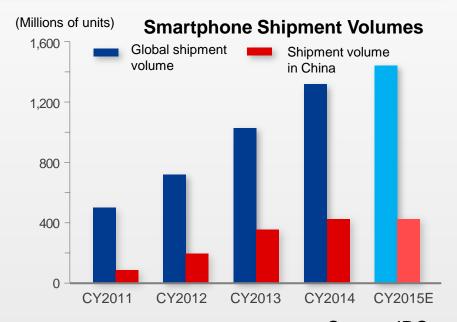
- Although the second half might see some uncertainty, high-end smartphone and luxury car sales to grow next year and one after next.
- Minebea sales keep pace with booming sales of high-end consumer products.

2

Competition for LED Backlights

- Production is in full swing with a focus on quality (a high market share).
- -Chinese high-end Android model launched in October.
- -Applications other than smartphones are steadily increasing.





November 5, 2015 Source: IHS 20

Source: IDC

Our View on Future Business Risks



1

Will market share for LED backlights decline next year?

2

Will OLED displays replace LCDs in 3 years?

3

Will diminishing HDD sales volume drive profits down?

4

Which Minebea products other than bearings and LED backlights are growth drivers this year, next and one after next?

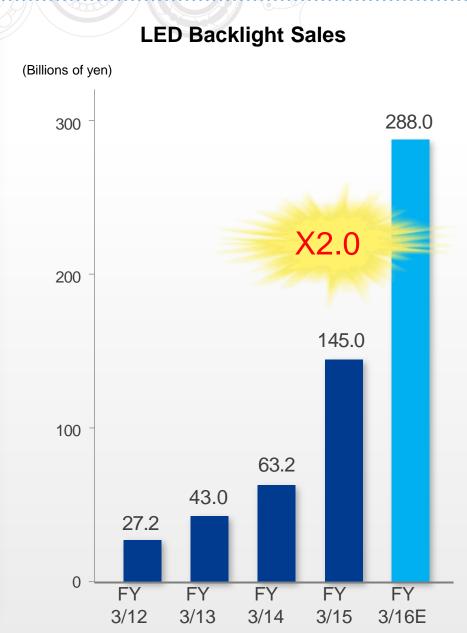
1. Efforts to keep next year's market share for LED backlights



Minebea has confidence in quality and supply capability (Minebea aims to keep its prime vender status next year, too)

Sharpen competitive edge to increase market share

- •Introduce automated machines and increase production in Cambodia to reduce labor costs while cutting fixed costs for FYE 3/2017 and onward via the shortened depreciation period (declining balance method) effective FYE 3/2015, all with an eye to bolstering our competitive edge in manufacturing costs and increasing revenue and profits
- Increase automobile application sales next year
- •Increase market share further by promoting our high performance (thin, energy-saving) components for use in mid-range smartphones while maintaining the lion's share of the high-end smartphone market
- Tough manufacturing challenges continue



2. OLED displays will not replace all high-end smartphone LCDs in 3 years



We think threat of OLED is unlikely for a while

Small and medium-sized LCD sales will steadily grow

- Mobile phone applications (smartphones and feature phones combined) accounted for over 85% of all applications (in 2014).
- Sales will keep growing mainly for smartphone and in-vehicle display applications.

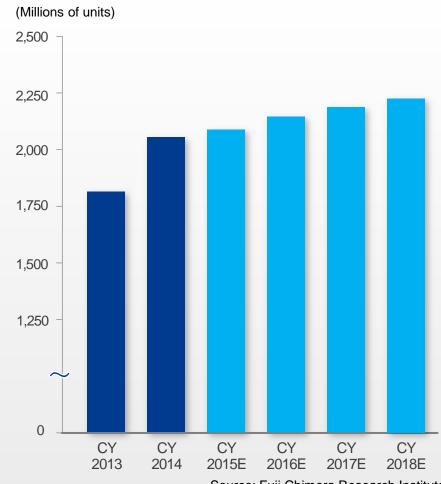
LCD will continue to reign

•LCD has a greater advantage over the OLED display in terms of manufacturing costs, long life, high definition, visibility in sunlight, supply chain capacity, etc.

Joint R&D for ultra-thin LED chips and optical sheet

 Supply chain companies jointly start a new R&D project to keep advantage over OLED.

Global Production of Small and Medium-sized LCDs



Source: Fuji Chimera Research Institute

3-1. Profits do not decline by HDD volume down (Future of Ball Bearings and Pivot Assemblies)



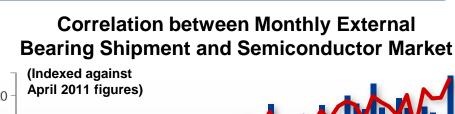
External sales reached 163 million units in September, hitting a record high again!

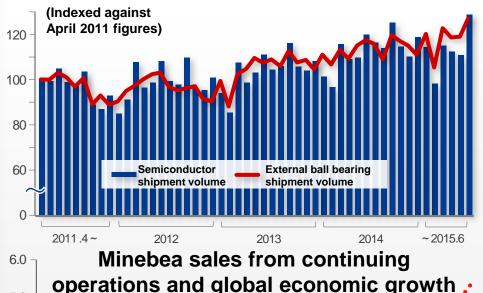
Demand will continue to drive external sales up

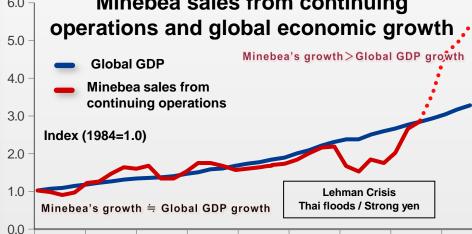
- •External ball bearing sales are closely related to semiconductor shipment volumes and global GDP growth.
- •Since the spring of 2013 demand has been growing in step with increasing sales of high-value-added products, including smaller and more energy efficient (electric) cars, server fan motors for advanced cloud computing applications, ATMs, etc.
- •External sales hit record highs three times last fiscal year and twice this fiscal half and are still growing.

Although internal sales will decline as the HDD market shrinks, the Five Arrows strategy will boost external sales and keep the damage to a minimum

- •About 30% of all ball bearings we make are used inhouse. While sales of HDD pivot assemblies (which account for the majority of that figure) had been slipping in the shrinking HDD market, they are now recovering.
- •Will boost ball bearing production capacity and enhance ability to meet demand for flexible pricing.
- •Profit declines from pivot assemblies can be more than offset by growth in external ball bearings volume.







00

'04

'08

12

'16E

88

24

'92

3-2. Profits do not decline by HDD volume down Minebea (Future of HDD spindle motors)



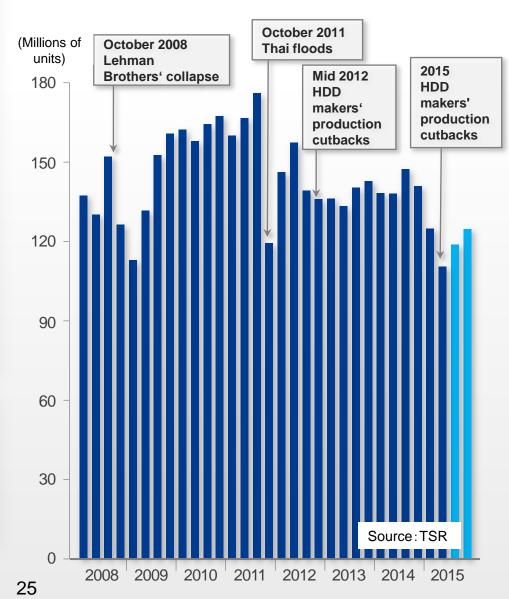
High-end-focused HDD spindle motor business to expand

- HDD shipment volume is expected to reach 450 million units in 2015.
- •The HDD market is slowly shrinking due to
- 1. sluggish PC sales, 2. SSDs eroding the market share in the mobile device market, and 3. the shift to cloud computing.
- •HDD shipments dropped sharply once in the first half but are recovering after bottoming out in June.
- Since data storage needs still continue to surge, high-end HDD demand is expected to grow further due to their per bit price advantage over other data storage solutions.

Focus on maintaining profitability

•HDD spindle motors: Focus on high-end, increase quantity

HDD Market Shipment Volume



4-1. Measuring Components business to become *Minebea* a growth driver this year, next and one after next Passion to Exceed Precision

Leverage synergy from acquisition

- •Take advantage of the synergy from the February 2015 Sartorius Mechatronics T&H acquisition ASAP (1. increase use of Minebea products, 2. expand the sales territory for Minebea measuring components, and 3. utilize Minebea 's mass production capacity in Thailand and elsewhere).
- Maintain high profit margin even after acquisition

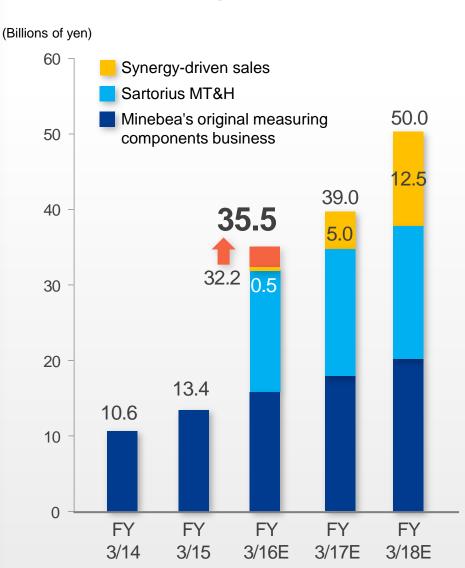
Steady sales growth of existing products

 Robust sales led by seat sensors for the North American automobile market

Work on developing new applications

- •Enter a market worth 300 billion yen in total next year and onward
- 1. Sensors for medical beds
- 2. Sensors for monitoring the tightness of bolts
- 3. Sensors for walking bipedal robots
- 4. Smart agricultural sensors, and more

Measuring Components Sales



4-2. Motor business to become a growth driver this year, next and one after next

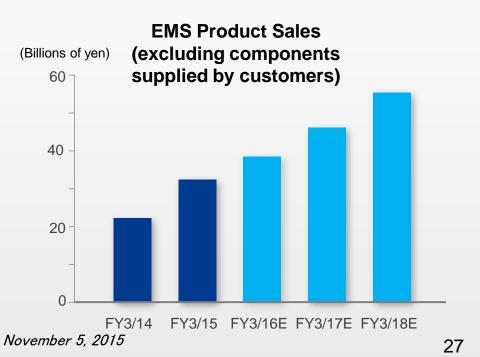


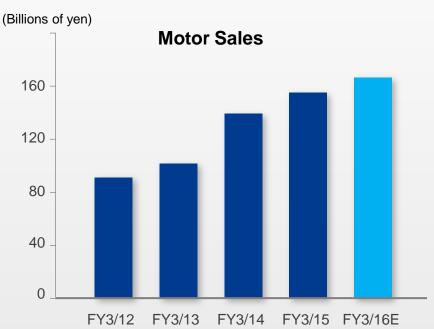
1

Vehicles with more sophisticated features to drive demand for Minebea's small-sized motors

2

Orders for motor technology-driven EMS products to remain upbeat





Unforeseen Factors behind First Half Performance



1

One-time loss posted at NHBB

2

LED backlight sales increase delayed despite healthy motor and measuring component sales

- Sales to exceed 100 billion yen in Q3
- Production now at full capacity

3

Impact of declining pivot assembly sales

Outlook for this Fiscal Year



Second half targets well within reach

- 1. September sales and operating income jumped, totaling 69 billion yen and 7 billion yen respectively (on a managerial accounting basis).
- 2. Positive effects of weak Thai baht and Chinese renminbi to start showing.
- 3. External ball bearing sales volume as well as sales of LED backlights and measuring components to increase, profit margin of motors to improve

Only slight change to capital investment plan for this fiscal year

Competitive edge will be strengthened further as depreciation costs to significantly drop next year

(Millions of yen)	FY ended Mar. '15	Fiscal Year ending Mar. '16					
	Full Year	1H	2H Revised Forecast	Full Year Revised Forecast	YoY	2H July Forecast	Full Year July Forecast
Net sales	500,676	295,554	384,446	680,000	+36%	355,500	650,000
Operating income	60,101	27,417	38,583	66,000	+10%	38,600	67,500
Ordinary income	60,140	23,326	39,174	62,500	+4%	38,100	66,500
Net income	39,887	17,758	30,242	48,000	+20%	27,800	50,000
Net income per share (yen)	106.73	47.49	80.85	128.34	+20%	74.35	133.72

November 5, 2015 29

(May 2015 investor meeting material)



New Mid-term Business Plan targets

Targets as simple check points to our goal for 2020



Future Developments (New Products)



1

Smart city project in Cambodia

2

SALIOTTM (Smart Adjustable Light for IoT)

3

J3DD head-up displays

1. Smart City Project in Cambodia



Combining Minebea's wireless control technology-driven Smart City Project with Mitsubishi Heavy Industries' road traffic solutions/technologies!

OSAKI Electric has joined this project with smart meter technologies!



- A model project candidate for the Japanese Ministry of the Environment's JCM financing program
- Some 9,000 highly efficient LED street lights to be installed at 5 locations in Phnom Penh, etc. beginning in 2016

Building showcase for the most advanced Smart City in the world

- 1. Traffic monitoring system
- 2. Parking management system
- 3. Smart Meter



Global Smart City Market Forecast

4,000 trillion yen*

2010 to 2030 cumulative

*Source: Smart City Project



 Jointly develop ICT-based road traffic solutions/technologies (1. & 2.)



 Jointly develop solutions with electric meter (smart meter) (3.)

November 5, 2015 32

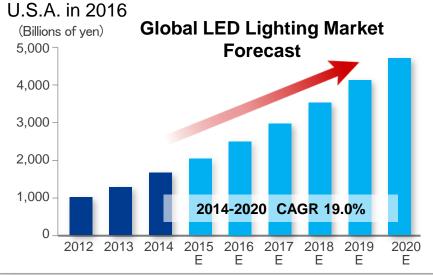
2. SALIOTTM (Smart Adjustable Light for IoT) will be in full marketing stage next year



Industry's first LED light capable of automatically adjusting light distribution angle

Build a global sales network for SALIOTTM

- •Formed an alliance with CTI, which will serve as a general distributor of Minebea lighting devices and smart network related products in Thailand
- •Opened a showroom and began market research in Bangkok.
- •Already adopted by museums in Japan, luxury car dealers in Bangkok, etc.
- To be exhibited at a trade show in San Diego,





November 5, 2015 Source: Fuji-Keizai

3. J3DD head-up displays



Started mass production of optical components for head-up displays (HUDs) Leverage thin glass molding technology to make more lightweight HUDs with

a higher degree of precision

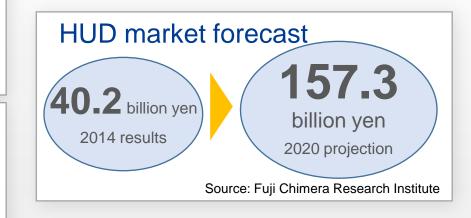
Orders received for European luxury cars

- •Okamoto Glass received an order for HUD condensed lenses from an automotive parts manufacturer. J3DD will produce the lenses.
- •J3DD makes optical components for HUDs, including condensed lenses, reflective mirrors, and combiners, and is preparing for mass production.

Advantages of thin glass

- •Can be placed near the light source due to excellent heat resistance (to high-intensity LED and laser light)
- •Thin glass molding offers advantages for making larger display HUDs when it comes to precision, form stability, weight, etc.

Optimal for smaller, lighter-weight and light distribution control applications



Dividend Forecast



Also raised the year-end dividend forecast by 4 yen for an annual dividend of 20 yen

Dividend for FYE 3/2016

May forecast

Interim

TBD
$$\longrightarrow$$
 10 yen/share

Year-end (forecast)TBD -> TBD -> 1 0 yen/share

(For reference) Dividend for FY ended 3/2015

Annual dividend: 12 yen (6 yen interim/6 yen year-end)

November 5. 2015 35

M&A and Alliance Strategies



Look into M&A and alliance opportunities in specific fields and targets

Cautiously aiming at large scale M&A deals

 Give priority to boosting machined components business, including via medium to small M&As and various alliances



Minebea Co., Ltd. Business Results

http://www.minebea.co.jp/

Any statements in this presentation which are not historical are future projections based on certain assumptions and executive judgments drawn from currently available information. Please note that actual performance may vary significantly from any particular projection due to various factors.

Factors affecting our actual performance include but are not limited to: (i) changes in economic conditions or demand trends related to Minebea's business operations; (ii) fluctuation of foreign exchange rates or interest rates; and (iii) our ability to continue R&D, manufacturing and marketing in a timely manner in the electronics business sector, where technological innovations are rapid and new products are launched continuously.

All the information in this document is the property of Minebea Co., Ltd. All parties are prohibited, for whatever purpose, from copying, modifying, reproducing, transmitting, etc. this information regardless of ways and means without prior written permission of Minebea Co., Ltd.

November 5, 2015 37