LIFULL Co., Ltd.

Quarterly Results (IFRS)

FY2020/09 Quarter 1

Disclaimer

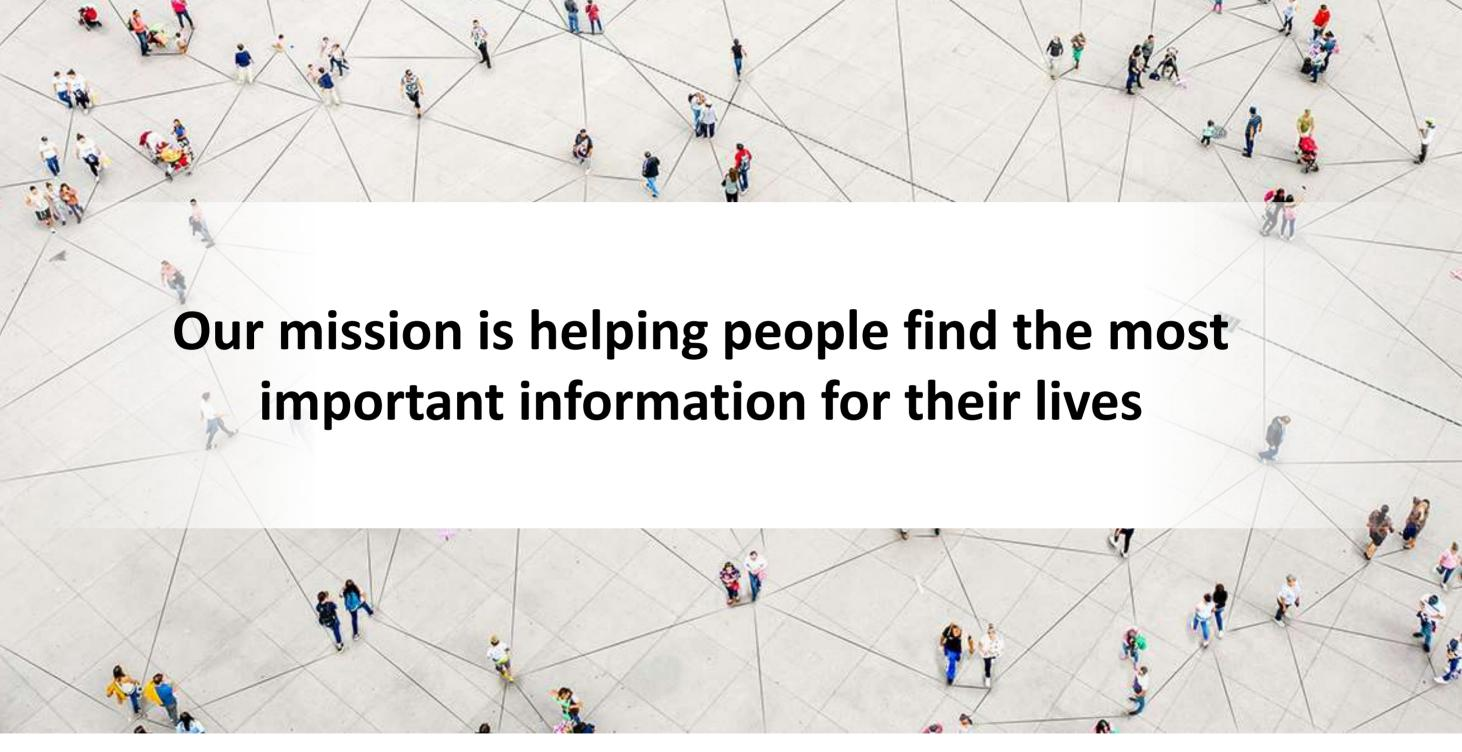
The opinions and projections, etc. contained herein represent the judgment of LIFULL Co., Ltd. at the time this document was prepared. Please be aware that actual results may vary considerably due to various reasons. We provide no guarantees regarding the accuracy of the information. Please keep in mind that actual performance and results may vary significantly due to changes in various factors.



Index

1.	Main Initiatives for this Year	Page 2
2.	First Quarter Financial Results	Page 4
3.	 Quarter Review HOME'S Services Overseas Other Businesses 	Page 10
4.	Appendices	Page 33
5.	IR Office Information	Page 53









LIFULL HOME'S



Strengthening Media Presence







Expanding Omnichannel Approach

LIFULL CONNECT



Merging Management Resources



Emergence as a Real Estate Platform

Progressive Investments



Regional Revitalization Projects







Condensed Statements of Income and Loss (IFRS)

Revenue: +9.7% YoY **EBITDA:** -18.7% YoY **Quarterly Profit:** -49.7% YoY

Unit: JPY mil.	FY2019 Q1(OctDec.)	FY2020 Q1(OctDec.)	Change	Change %	
Revenue	8,391	9,202	+810	+9.7%	*1
Cost of revenue	1,048	1,116	+68	+6.5%	
SG&A (excl. depreciation and amortization)	5,879	6,540	+661	+11.2%	
Personnel expenses	1,969	2,535	+566	+28.8%	*2
Advertising expenses	2,347	2,559	+212	+9.1%	*3
Operating expenses	190	170	-20	-10.6%	
Other	1,372	1,274	-98	-7.1%	*4
Other income and expenses	425	-9	-434	-102.2%	*5
EBITDA	1,889	1,535	-353	-18.7%	*6
EBITDA margin	22.5%	16.7%	-5.8pt	-	
Net profit*	1,003	504	-498	-49.7%	
Depreciation and amortization	259	521	+261	+100.6%	*7

^{*} Net profit attributable to owners of the parent

- *1 Refer to segment revenue
- *2 Increases mainly from LIFULL bonuses and acquisition of Mitula
- *3 Increases primarily from the acquisition of Mitula
- *4 Mainly due to reclassification of Leases in the adoption of IFRS 16
- 5 Due to temporary profit generated from the sale of the insurance advertising business (LHL) in the previous fiscal year
- *6 Without regard to the transition to IFRS 16, EBITDA would be JPY 1,295 mil.
- *7 Increased expenses mainly from acquisition of Mitula and the adoption of IFRS 16



Revenue and Income and Loss by Segment (IFRS)

Revenue increase in Overseas Segment resulting from the acquisition of Mitula

Despite reduced profit from increased growth investment and depreciation of intangible assets, mostly on target

	FY2019 Q1	FY2020 Q1	Change	Change	Main items		
Unit: JPY mil.	OctDec.	OctDec. OctDec.		%	iviain items		
Revenue	8,391	9,202	+810	+9.7%			
HOME'S Services	6,860	6,763	-97	-1.4%	Reduced revenue primarily due to the impact from lower revenue in support services for realtors including LIFULL Marketing Partners. Implemented pricing structure revisions and making progress on strengthening media presence.		
Overseas	986	2,006	+1,019	+103.4%	Increases from the acquisition of Mitula		
Others	544	432	-111	-20.5%	Result of the transfer of the insurance advertising business (LHL) in Dec. 2018		

Unit: JPY mil.	FY2019 Q1 OctDec.	FY2020 Q1 OctDec.	Change	Change %	Main items
Segment income and loss	1,204	1,023	-180	-15.0%	
HOME'S Services	992	1,018	+25	+2.6%	
Overseas	253	140	-112	-44.5%	Increased depreciation (incl. PPA) due to growth investments and acquisition of Mitula
Others	-42	-141	-98	-	Increased expenses from regional revitalization business in addition to effects from the sale of the insurance and advertising business (LHL) in Dec. 2018
Inter-segment transactions	1	6	+4	+315.5%	



Major businesses in each segment are listed on Page 37

Progress Toward FY2020/9 Goals (IFRS)

Condensed Statements of Income and Loss									
Unit: JPY mil.	FY2020 Q1 OctSep. [Full-year forecast] FY2020 Q1 OctDec. [Actual]		Progress						
Revenue	45,193	9,202	20.4%						
Cost of revenue	5,171	1,116	21.6%						
SG&A (excl. depreciation)	31,863	6,540	20.5%						
Personnel expenses	10,557	2,535	24.0%						
Advertising expenses	13,591	2,559	18.8%						
Operating expenses	1,018	170	16.7%						
Other	6,695	1,274	19.0%						
Other revenues and expenses	-37	-9	24.3%						
EBITDA	8,121	1,535	18.9%						
EBITDA margin	18.0%	16.7%	-						
Net profit*	4,153	504	12.1%						

¹ EUR calculated at 118 yen Net Profit: Profit attributable to owners of the parent Percentages are not displayed for negative values



Revenue by Service										
Unit: JPY mil.	FY2020 OctSep. [Full-year forecast]	FY2020 Q1 OctDec. [Actual]	Progress							
Revenue	45,193	9,202	20.4%							
HOME'S Services	33,202	6,763	20.4%							
Overseas	9,069	2,006	22.1%							
Others	2,920	432	14.8%							

Condensed Statement of Financial Position and Goodwill (IFRS)

Under IFRS 16, Operating Leases have been reclassified as Right-of-Use Assets resulting in +4.5 billion yen in total assets

	As of	As of					
Unit: JPY mil.	Sep 30, 2019	Dec 31, 2019	Change	Change %		Mai	n items
Current assets	16,154	14,037	-2,116	-13.1%	Cash Equivalents	-1,819	Refer to "Condensed Statement of Cash Flows"
	-, -	,	, -		Accounts Receivable	-456	
					Right-of-Use Assets	+5,892	Due to transition to IFRS 16
					Goodwill	+768	Mainly increases from foreign currency translation of overseas subsidiaries.
					Long-Term Loans Receivable	+315	Primarily from Regional Revitalization activities (LSF)
Non-current assets	27,493	34,187	+6,694	+24.3%			
Assets	43,648	48,225	+4,577	+10.5%			
Current liabilities	9,485	7,392	-2,093	-22.1%	Short-Term Loans	-2,199	Refinancing of short-term debt to long-term debt
	0,100	- ,	_,;;;		Lease Account Payable	+956	Due to transition to IFRS 16
					Accounts Payable	-798	
					Income Taxes Payable Consumption Taxes Payable	-299 +238	
					Provision for Bonuses	-235	Reduction from December bonus payment
					Long-Term Loans	+916	Due to refinancing of short-term loans
Non-current liabilities	1,533	7,315	+5,781	+377.2%	Long-Term Lease Account Payable	+4,903	Due to transition to IFRS 16
Liabilities	11,018	14,707	+3,688	+33.5%			
					Capital surplus	-101	
Total Equity	32,629	33,518	+889	+2.7%	Foreign currency translation adjustment	+984	Due to fluctuations in foreign currency exchange rates
Equity per share attributable to owners of the parent (JPY)	242.64	249.27	+6.63				



Condensed Statement of Cash Flow (IFRS)

7,453

Partial payment and refinancing of short-term loans for the acquisition of Mitula

7,419

-34

	FY2019 Q1	FY2020 Q1	Change	Main items		
Unit: JPY mil.	OctDec.	OctDec.		Items	FY2019 Q1	FY2020 Q1
				Profit for the period before tax	+1,520	+928
				Depreciation and amortization	+266	+525
Operating cash flow	-679	677	+1,356	Increase/decrease in accounts receivable-trade and other current receivables	+202	+548
Operating cash now	-075	077	+1,330	Increase/decrease in accounts payable-trade and other current payables	-366	-846
				Other	-842	+228
				Tax payments	-1,469	-707
				Purchase of property, plant and equipment	-22	-77
				Purchase of intangible assets	-74	-96
Investing cash flow	-1,933	-550	+1,383	Proceeds from sale of shares of subsidiaries	+473	-
investing cash now		-550		Payment of loans receivable	-73	-485
				Proceeds from collection of loans receivable	+115	+95
				Expenditures for international remittance relating to acquisition of subsidiaries	-2,352	-
				Proceeds from loans	+3,300	+2,000
Financing cash flow	2,584	-2,094	-4,679	Repayments of loans payable	-	-3,283
i maneing cash now		-2,054		Dividends paid	-711	-587
				Repayment of lease obligations	-0	-223
Change in cash and cash equivalents	-117	-1,819	-			



Balance of cash and

cash equivalents











The service we want to provide

Comprehensive Real Estate Database

Customizable
Features
for Everyone

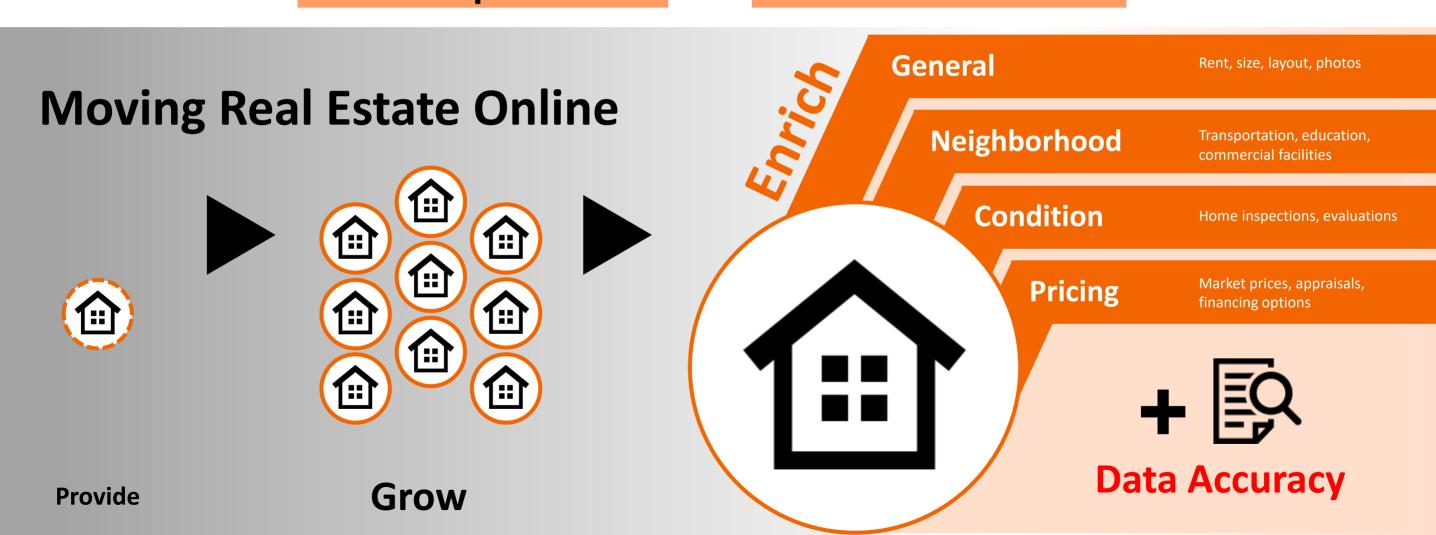
Ensure Current, Reliable Information

Find the right home for every lifestyle.



An extensive database is just the beginning.

We are **changing the search experience** by providing home-seekers with **more comprehensive** and **accurate information**.



Creating a Comprehensive Database — More Detailed Property Information —

New Pricing Structure

From October 2019

Removed fees for major optional services and adjusted monthly membership and inquiry fees for realtors to encourage realtors to provide more property details.

Removed fees for optional rich contents

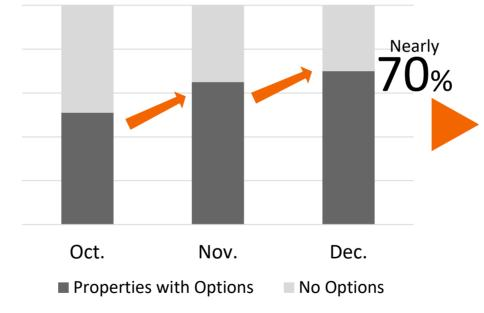




Major Optional Services:

Interior Panorama Photos, Sales Staff Comments, Detailed Realtor Profiles

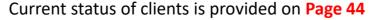
More and more detailed property listings



Rates for listings with additional details from optional services advertised by realtors on an inquiry-based model

Building a platform to find a home by imaging your lifestyle







Customizable Features for Everyone — Personalized Property Pages —

Property information pages tailored to each individual user for resale condominiums and houses

Personalized Home Mortgage Simulation

for Resale Condominiums and Houses



Available on the LIFULL HOME'S smartphone site

since November 2019

(New build and PC versions coming soon)

HOW IT WORKS

- Answer background questions (age, income, occupation)
- See personalized financing information about each property for easier comparisons

Examples

- Minimum Down Payment
- Monthly Mortgage Payments



Customizable Features for Everyone — Search by Lifestyle for a New Home—

Combine standard search filters with a lifestyle tags to find the ideal place to live – a new innovation on house hunting





Search entire categories of properties with # (hashtags) followed by lifestyle keywords

Ex: Search #服に囲まれたい (#SurroundedByClothes) to show properties with walk-in closets





Expanding Lifestyle Tag Search

Tags
Nearly
5,200

(As of Dec. 2019)

More Searches
Nearly

25 x

(During the 4-month period from launch in Sep. 2019)

Further increases in traffic from promotion beginning Jan. 2020

(Commercials, Streaming Video)

Customizable Features for Everyone — Sumai No Madoguchi Home-Seeker Support Counter—

Offering valuable assistance in-store and over the phone for home-seekers who want advice before vising realtors



Contact



In-Store



Phone

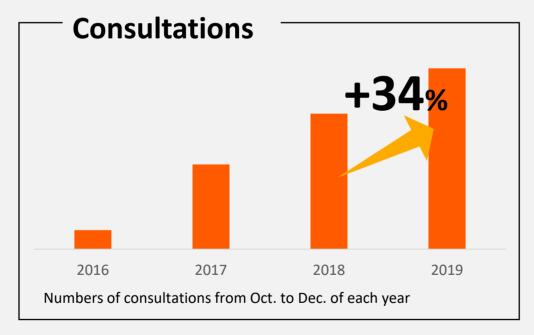


E-Mail



LINE





Sumai No Madoguchi
Satisfaction Score

99.5%

According to the LIFULL HOME'S *Sumai No Madoguchi* In-House Questionnaire (Results: Jan. – Dec. 2019)

Sumai No Madoguchi

2 New Locations36 Stores Nationwide







Customizable Features for Everyone — LIFULL HOME'S Official LINE Account—

Providing personalized assistance and information to users through a popular communication app











LINE Consultations

Chat with specialists from Sumai No Madoguchi for personalized house hunting advice



Property Recommendations

After contacting a real estate agent, receive similar listings sent directly to you



Viewing Reminders

Set reminders for up-coming property viewings

LIFULL HOME'S
LINE ID

https://www.homes.co.jp/lineofficial/



Customizable Features for Everyone —FRIENDLY DOOR—

Expanding search services for home-seekers with diverse backgrounds (nationality, age, sexual orientation, etc.) to connect with real estate agencies able to cater to their unique situations

Results of the LIFULL HOME'S Home-Seeker Questionnaire

Participants who answered that they had "experienced discomfort" or "had trouble" during their search for a home

1.4x **Vulnerable Groups** 44.3% **Majority** 30.8%

Over 70% of those labeled as "vulnerable groups" answered "having an understanding real estate agent is important."



[Period of Questionnaire] Nov. 8 – 24, 2019 [Vulnerable Groups]

LGBT: Participants identifying as lesbian, gay, bisexual or transgendered

Seniors: Participants over 65 and living alone

Financial Difficulties: Participants with an annual income under 2 mil. yen and

living alone or those receiving welfare benefits

Foreigners: Participants without Japanese citizenship living less than 5 years in Japan



Over **1,000**

As of Dec. 2019

Online News Articles



Source: Excite News

Source: HUFFPOST





LGBTQ-

Friendly







Welfare Recipient-Friendly

Senior-**Friendly**

FRIENDLY DOOR

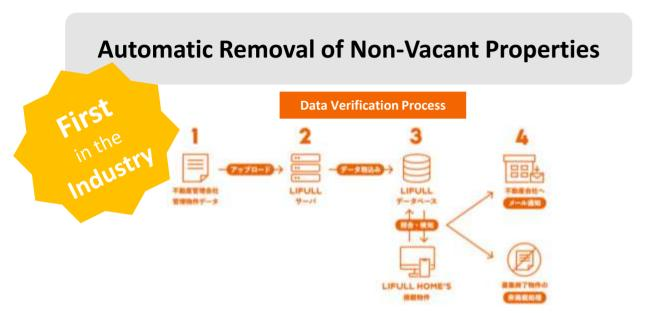
Search

https://actionforall.homes.co.jp/friendlydoor



Ensure Current, Reliable Information — Steps to Further Improve Information Accuracy—

Taking measures toward providing users with the most accurate property information available



LIFULL HOME'S automatically checks if listings are actually vacant with data from a management company. If found, non-vacant properties are automatically removed.

LIFULL HOME'S Listing Maintenance Assistant Tool (Provided as a Service to Member Realtors)

LIFULL HOME'S Maintenance Assistant Tool





Properties listed on LIFULL HOME'S that may have been rented out are compiled into a list and displayed on advertisers' manager pages for convenient maintenance.

Other Initiatives for Information Accuracy

Defined Rules for Listings

Terms of Use and listing rules for realtor members to ensure accurate information

"Report Listing" Function

Contact point to report inaccurate information and non-vacant properties

Active Surveying of Listing Information

Accuracy checks for listings and removal of offending realtors

Outstanding Members

Recognition of members who meet certain criteria for high-quality listings

Initiatives with Professional Organizations

Working with the Real Estate Fair Trade Council to ensure fair real estate advertisements

Collaborative Efforts with Related Industries

Working with Rakuten Co., Ltd. to prevent inaccurate and unfair listings



Overseas



LIFULL CONNECT

Bringing together the management resources of two aggregators under one roof



Services offered in 60 different countries with the largest real estate audience worldwide



















LIFULL CONNECT — Management Assets —

Expansion of partner network, users and listings as a result of integration

More **Partners** More More People Listings

Progress Towards Integration of Trovit and Mitula







- 1) Total of all LIFULL CONNECT brands as of Dec. 2019
- 2) Total of Trovit Dec. 2018



[] LIFULL CONNECT

Integrate technology and knowhow to optimize CPC model in established markets

Maximize the potential of direct model portals in developing markets

Create a leading Global Real Estate Platform

CPC Mode

oire cultions

2019


MitulaGroup

trovit

2015

LIFULL CONNECT —Integrating Leaders in Aggregation—

Organic traffic growth due to the combination of technology and knowhow from Trovit and Mitula



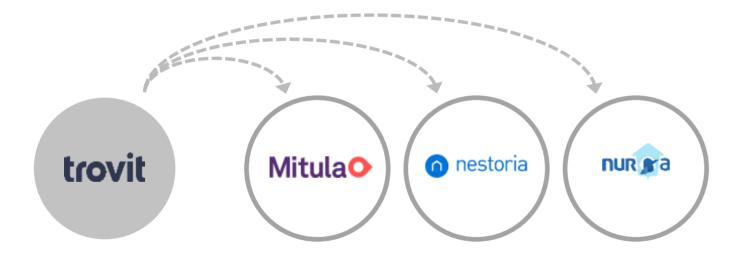


Total of organic traffic on all websites operated by LIFULL CONNECT for December

Synergy of LIFULL CONNECT

Trovit B2B system successfully implemented into all Mitula sites to provide an even higher service quality

Successful cross-brand system implementation



BENEFITS

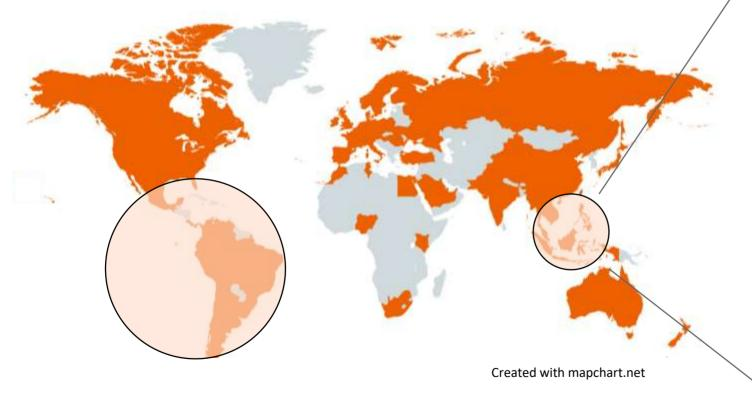
- 1 Visualization of traffic and campaigns across all platforms in real time
- Shift from manual to automatic bidding for Mitula CPC clients
- Improved marketing efficiency for clients by allowing for campaign changes according to the current situation



Promoting Partner Network Growth

Strengthening teams in Central and South America to accelerate expansion

Nearly **Doubling** Sales Staff in Key Regions to establish new connections with local partners and increase listings



Brand Recognition and Building Connections across Southeast Asia



4th Dot Property Southeast Asia Awards 2019

Leveraging a wide network and portal user data, the best projects and real estate companies of the year are selected and recognized.

200 Guests

45+ Awards Presented



Other Businesses



Other Businesses — Overview of Primary Services —

Providing meaningful services for every lifestyle



Regional Revitalization

Promoting lifestyles to help eliminate the vacant property issue in rural Japan



LIFULL Flower

Flower arrangement subscription service



LIFULL Kaigo (Nursing Care)

The largest search site for assisted living and care facilities in Japan

Operator: LIFULL senior Co., Ltd.



LIFULL Social Funding

Financing for the Regional Revitalization Fund to support repurposing vacant properties

Operator: LIFULL Social Funding Co., Ltd.



LIFULL FaM

Offices for working mothers where they can bring their children

Operator: LIFULL FaM Co., Ltd.



LIFULL Hikkoshi (Moving)

Comparison site for over 100 moving companies in Japan

Operator: LIFULL MOVE Co., Ltd.



LIFULL Trunk Room

Largest search site for storage facilities

Operator: LIFULL SPACE Co., Ltd.



LIFULL ArchiTech

Creating new life environments through construction technology research



Regional Revitalization — Cooperations with Local Communities —

More partnerships with municipalities and listings of vacant rural homes

LIFULL HOME'S Akiya* Bank

(Listing service for vacant rural homes)



More listings nationwide

2019/1 2019/12

539 **Municipalities**

Plans to increase by 40+ each year

Listings

4,375 **5,576**

43% Growth

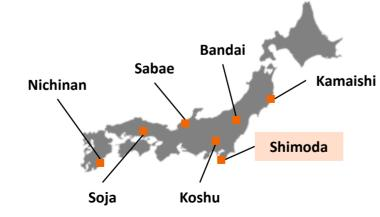
in visits in 1 Year

Due to the declining population and urban flight of the younger generation in Japan, the number of homes registered as "Akiya" is increasing dramatically in rural areas. The growing number of Akiya has become a social issue and is being addressed by the local and national governments as well as the private sector.



Partner Communities

7 cities across Japan



Vacant Home Revitalization Agreement with Shimoda, Shizuoka





Main Plans of the Agreement

- · Promote listings of vacant homes and commercial facilities
- Business plans to repurpose vacant homes
- Plan and hold events to promote remote working and workations for companies in urban areas
- Offer recruitment opportunities to local companies and groups to match people with cities and projects

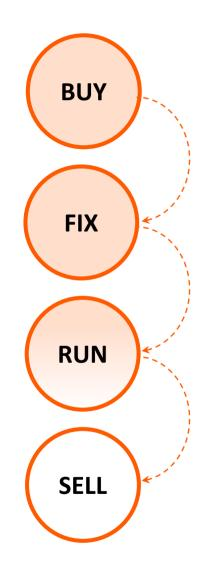


^{*}Akiya: "vacant homes."

Regional Revitalization — Repurposing Vacant Homes —

After

Collaborations between LIFULL Group companies to repurposing vacant homes as vacation rentals and add additional value
















Opened in December 2019

JapanCraftHouse (Dormitory WASHI) Sabae, Fukui

Wave House 99 Kujukuri, Chiba

Opened in January 2020

LIFULL STAY Beppu Noda Beppu, Oita

Listed on Vacation Stay

Vacation Rental Reservation Site Operated by Rakuten and LIFULL



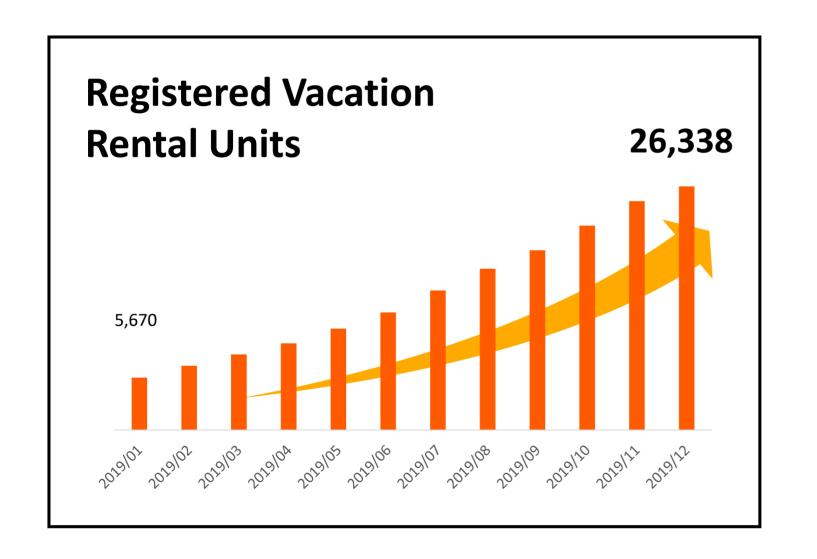


https://vacation-stay.jp/



(Ref.) Rakuten LIFULL STAY

Vacation rental listings on Vacation Stay steadily increasing. As of January 2020, listings also appear on Rakuten Travel – one of the most-viewed travel reservation sites in Japan.













LIFULL ArchiTech Founded

LIFULL
ArchiTech

Researching and producing innovative living environments through a unique combination of Architecture + Technology

Venture Utilizing Research from the Nagoya Institute of Technology

Instant House Structures built in hours





Instant Houses are constructed by applying a light, airy substance to the inside of an inflatable external shape. These houses can be made into many different shapes and are constructed in a short amount of time.

Benefits: Insulation, low cost, convenience, construction speed, functionality and usability.

Possible Applications

Reform and Renovation

Temporary Emergency Housing

Limited
Overnight
Facilities

Doai, Gunma

Beginning experimental use as a part of recreational facilities near an un-staffed train station.



Appendices



Corporate info (as of December 30, 2019)

Company LIFULL Co., Ltd.

Stock code 2120 (TSE 1st Section)

Representative Takashi Inoue, President and CEO

History Mar. 12, 1997 Established

Oct. 2006 Listed in TSE, Mother's Section

Mar. 2010 Listed on TSE 1st Section

Capital ¥9,716 mil.*

Stock issues 134,239,870 shares (incl. 74,505 shares of treasury stock)

Consol. number of 1,511 (incl. 246 temporary and 386 overseas) employees

Major shareholder LIFULL Directors, Rakuten, Inc. (17.7%)

Main subsidiaries LIFULL CONNECT, S.L.U. (100%) (stake) LIFULL Marketing Partners (100%)







LIFULL HOME'S



LIFULL HOME'S Real Estate and Housing Information Site

https://www.homes.co.jp/

- Real estate listing website with the most listings in Japan. (According to a report by Sankei Advertising on January 7, 2019)
- Apart from property listings, LIFULL HOME'S also features an in-house Quality Screening Team to ensure the reliability of listing information.
- Constantly evolving, the site has been optimized for smart devices to provide the best possible search experience for users.



- Search by city, train line, station or time to destination
- Filters including "No Deposit," "Pets Allowed"
- Select and compare multiple properties
- To-do lists, new property notifications and other extensive support services



LIFULL HOME'S iOS · Android Apps









Group Companies

(Listed according to date of founding / acquisition)

PT. LIFULL MEDIA INDONESIA*1	 Planning and operation of the real estate and housing information website, LIFULL Rumah Planning and operation of the service for Japanese resident officers assigned to Jakarta, LIFULL Concierge
LIFULL Marketing Partners Co., Ltd.	Internet marketing for real estate and related business operators
LIFULL senior Co., Ltd.	 Operation of one of the largest search engines for nursing homes and senior housing in Japan, LIFULL Nursing Care Operation of the search site "Minna no ihinseri" for companies which organize the possessions of the deceased
LIFULL MOVE Co., Ltd.	Operation of the moving company price estimate and reservation website, LIFULL Hikkoshi
LIFULL SPACE Co., Ltd.	 Operation of one of the largest search engines for storage space in Japan, LIFULL Trunk Room Operation of a search site for rental meeting rooms and other spaces, LIFULL Rental Space
LIFULL bizas Co., Ltd.	Contractor for clerical work and other back-office operations Contractor for call center operations
LIFULL Social Funding Co., Ltd.	Operation of the crowdfunding platforms, LIFULL Social Funding Operation of the LIFULL Regional Revitalization Fund
LIFULL Tech Vietnam Co., Ltd.	Offshore, lab-type, software, and application development as well as creative production
Rakuten LIFULL STAY, Inc.*1,2	Operation of vacation rental platforms
LIFULL CONNECT, S.L.U.	 Operation of aggregation sites for real estate, job listings, used vehicles and fashion aggregation sites as well as portals
LIFULL ArchiTech Co., Ltd.	Research and development on construction and living environments; management of patents



^{*1} Affiliated company accounted for by the equity-method

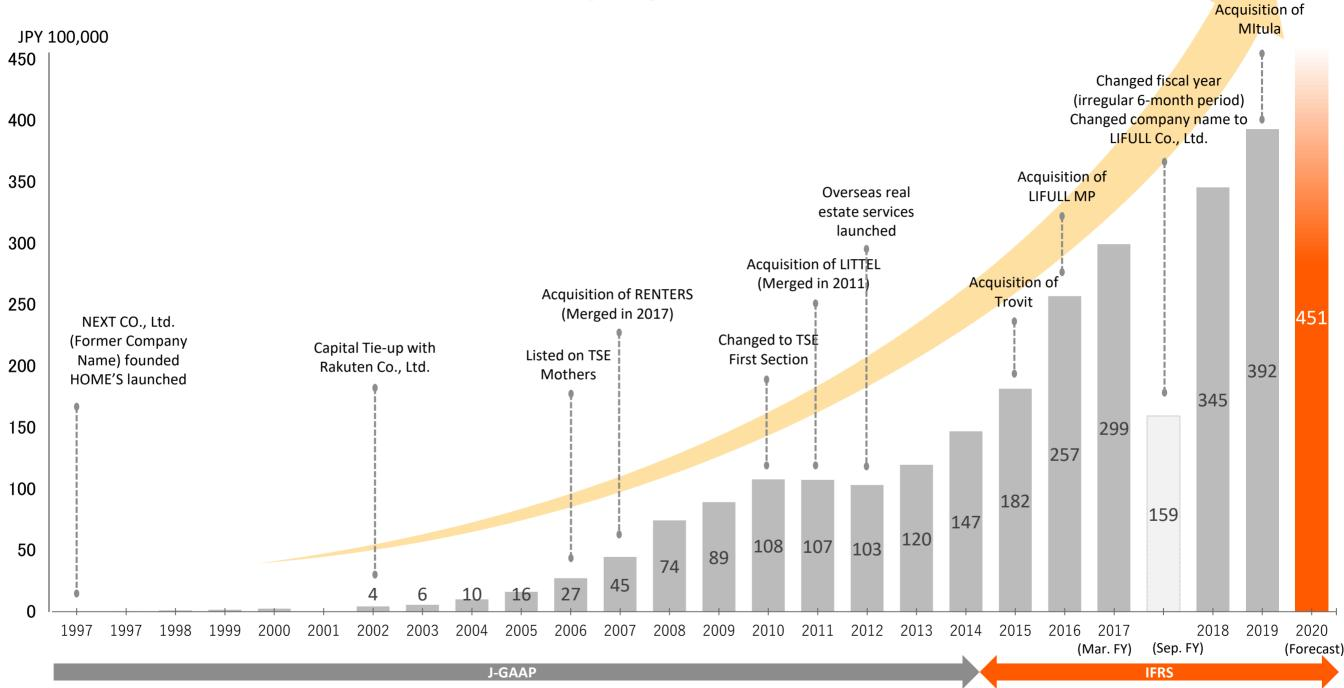
^{*2} Joint venture with Rakuten Inc. RAKUTEN LIFULL STAY PTE. LTD. founded in March 2017 as a wholly owned subsidiary

Segments and Primary Services

Segments	Main services
HOME'S Services Business	LIFULL HOME'S AD Master (former Renter's Net) NabiSTAR LIFULL Marketing Partners Co., Ltd.
Overseas Businesses	Trovit (LIFULL CONNECT) Mitula (LIFULL CONNECT) Nestoria (LIFULL CONNECT) RESEM (LIFULL CONNECT) Dot Property (LIFULL CONNECT) LIFULL Tech Vietnam Co., Ltd. Other subsidiary services of LIFULL CONNECT
Other Businesses	LIFULL Kaigo (nursing care) (LIFULL senior Co., Ltd.) LIFULL Hikkoshi (moving) (LIFULL MOVE Co., Ltd.) LIFULL Trunk Room (LIFULL SPACE Co., Ltd.) LIFULL Social Funding Co., Ltd. LIFULL ArchiTech Co., Ltd. Other LIFULL subsidiaries and new services



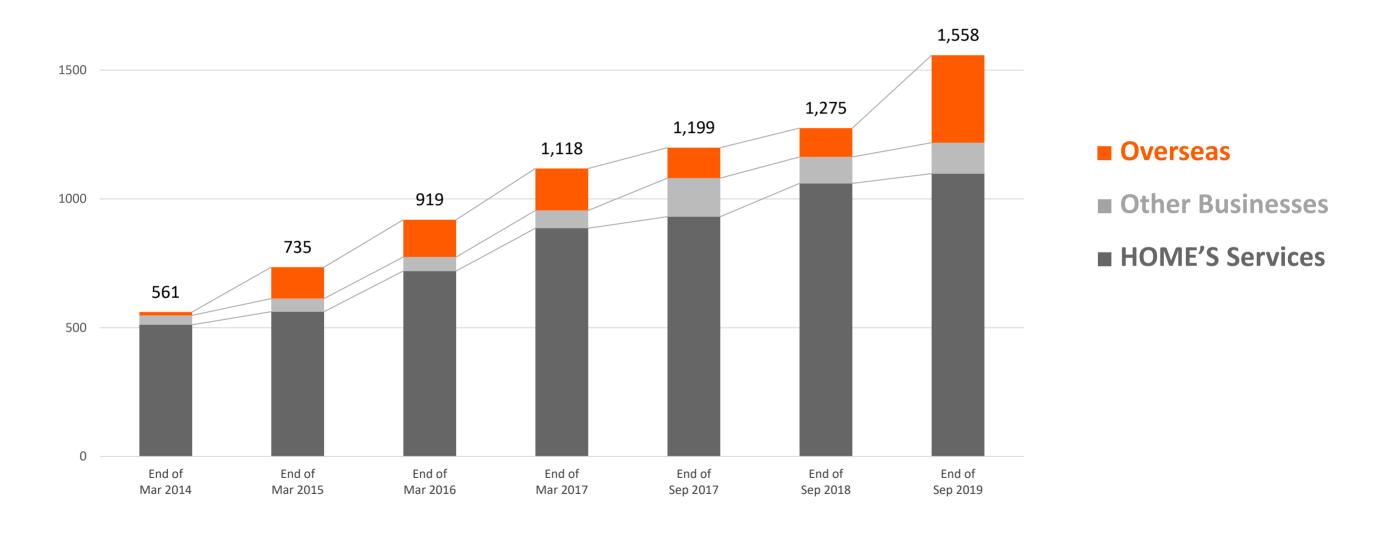
Annual Revenue and Timeline of Company Growth





Number of Employees - Group -

Increase in employees due to overseas expansion



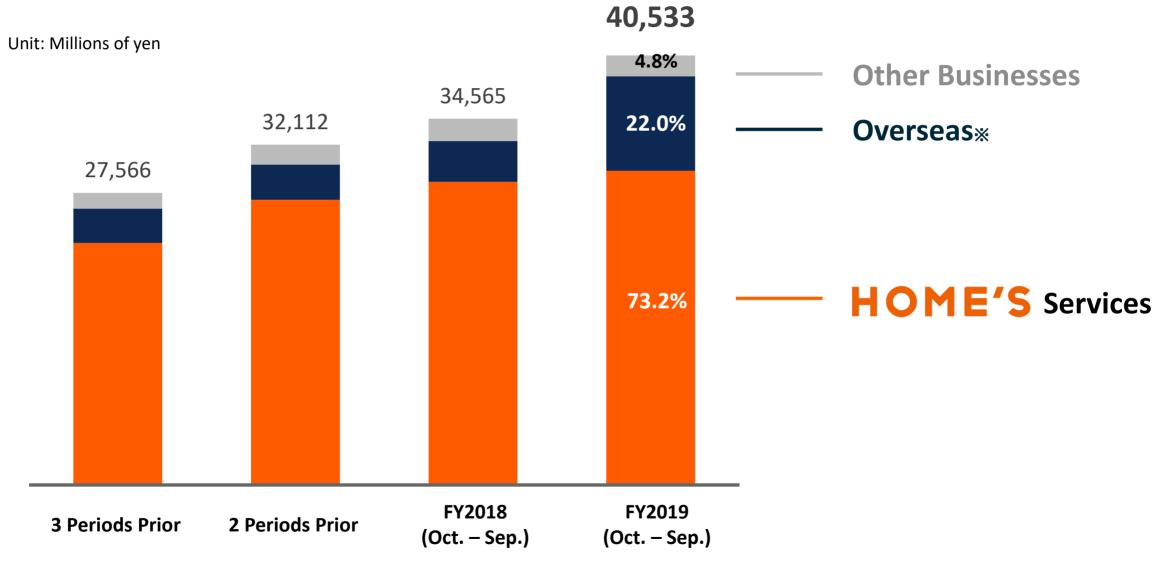


¹⁾ Not including employees in companies outside the LIFULL Group

²⁾ Temporary staff numbers are based on annual averages

Growth of Consolidated Earnings and Breakdown — Consolidated Revenue —

Acceleration of growth in the Overseas Business segment in addition to steady progress in HOME'S Services



^{*} Calculated according to actual values (Assuming Mitula had been acquired as of October 2018)



Consolidated statements of profit and loss (quarterly)

Linit . IDVil		FY20	17/3		FY20	17/9		FY20	18/9			FY2020/9			
Unit : JPY mil	Q1	Q2	Q3	Q4	Q1	Q2	Q1	Q2	Q3	Q4	Q1	Q2	Q3	Q4	Q1
Revenue	6,846	6,910	7,107	9,056	7,793	8,154	8,128	9,541	8,345	8,549	8,391	11,208	9,753	9,944	9,202
HOME'S Services Business	5,616	5,782	5,955	7,662	6,472	6,816	6,742	8,062	6,833	6,963	6,860	8,404	7,060	7,330	6,763
Overseas Businesses	823	750	750	867	859	858	883	935	983	1,058	986	2,315	2,213	2,165	2,006
Other Businesses	406	377	400	525	461	479	502	542	528	527	544	488	479	448	432
Cost of revenue	670	737	774	897	915	946	928	946	996	1,006	1,048	1,258	1,035	1,217	1,116
SG&A	4,776	4,581	5,422	6,627	6,346	6,100	5,862	6,987	5,948	6,555	5,879	9,222	6,754	7,682	6,540
Personnel expenses	1,773	1,531	1,811	1,923	1,993	1,816	1,962	1,783	1,963	2,082	1,969	2,087	2,217	2,428	2,535
Advertising expenses	1,689	1,730	2,145	2,834	2,719	2,695	2,426	3,657	2,431	2,869	2,347	4,882	2,790	3,252	2 <i>,</i> 559
Operating expenses	246	236	282	244	240	215	236	267	209	229	190	204	240	290	170
Other SG&A	1,066	1,082	1,183	1,624	1,393	1,373	1,236	1,279	1,344	1,374	1,372	2,047	1,505	1,710	1,274
Other revenues and expenses	-6	-42	-30	-39	-72	-30	71	18	6	-44	425	-332	9	59	-9
EBITDA	1,392	1,549	879	1,491	458	1,077	1,408	1,624	1,406	942	1,889	394	1,972	1,103	1,535
Depreciation/amortization cost	221	217	338	468	253	266	274	266	263	263	259	304	307	300	521
Operating profit	1,171	1,331	540	1,022	205	811	1,134	1,358	1,142	679	1,629	90	1,664	803	1,014
Net income *	734	942	331	756	22	467	591	980	702	585	1,003	-41	1,074	372	504
EBITDA margin	20.3%	22.4%	12.4%	16.5%	5.9%	13.2%	17.3%	17.0%	16.9%	11.0%	22.5%	3.5%	20.2%	11.1%	16.7%

¹⁾ Net income = Net income attributable to owners of the parent

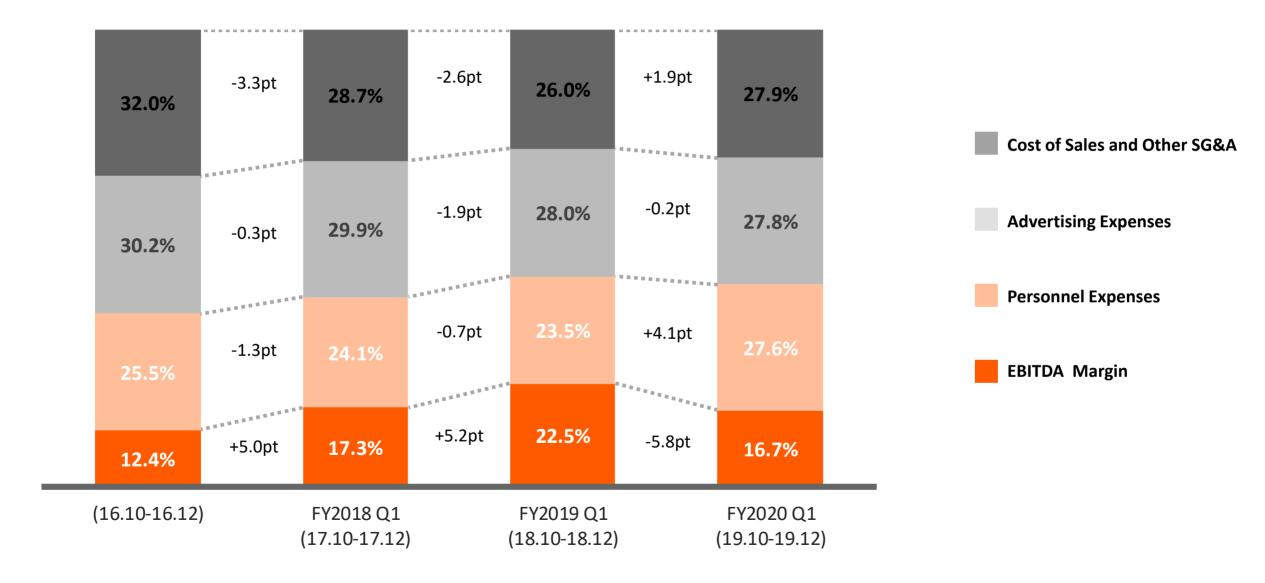
³⁾ As the provisional accounting procedures for corporate mergers have been defined in the first three-month period of the current consolidated fiscal year, these measures have been applied for values for the financial year ended in September 2019. In conjunction with these measures, year-on-year change ratios have been calculated with adjusted values.



²⁾ Disclosure segments modified since FY2017/09. Sales of prior periods has been described in conjunction with the segment change.

Expense-to-Revenue Ratio IFRS

Increases in personnel costs due to LIFULL bonus and employee increases in Mitula





(Ref.) Pricing Structure Revisions — Rental & Sale Properties Starting Oct. 2019 —

New Pricing Structure

	Basic Membership Fee (Mon.)	Inquiries	Pay by Inquiry						
Rental	V1E 000	Inquiries (e-mail / tel.)	Monthly Rent of Property × 9.5%						
Kentai	¥ 15,000	Company Inquiries	Number of Inquiries × ¥5,000						
Cala	V1E 000	Inquiries (e-mail / tel.)	Sale Price of Property × 0.05%						
Sale	¥ 15,000	Company Inquiries	Number of Inquiries × ¥10,000						

Original Pricing Structure

	Basic Membership Fee (Mon.)	Inquiries	Pay by Inquiry
Rental	V10.000	1 to 15	Monthly Rent of Property × 5.5%
Kentai	¥10,000	Over 16	Monthly Rent of Property × 4.0%
Cala	V10.000	1 to 5	Sale Price of Property × 0.05%
Sale	¥10,000	Over 6	Sale Price of Property × 0.03%



(Ref.) Effects from Pricing Structure Revisions —Trend of Clients with Rental and Sale Properties—

Client numbers have remained relatively stable since implementation of the pricing structure revisions

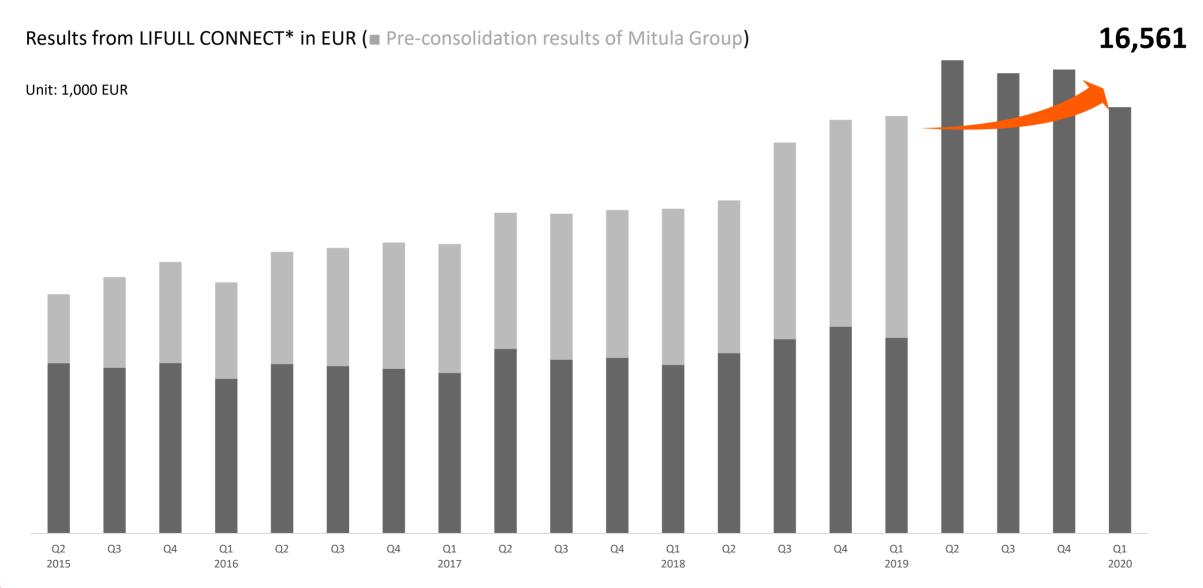


Sep. Oct. Nov. Dec.



Quarterly Results - LIFULL CONNECT -

Steady growth despite effects from business acquisition and seasonality

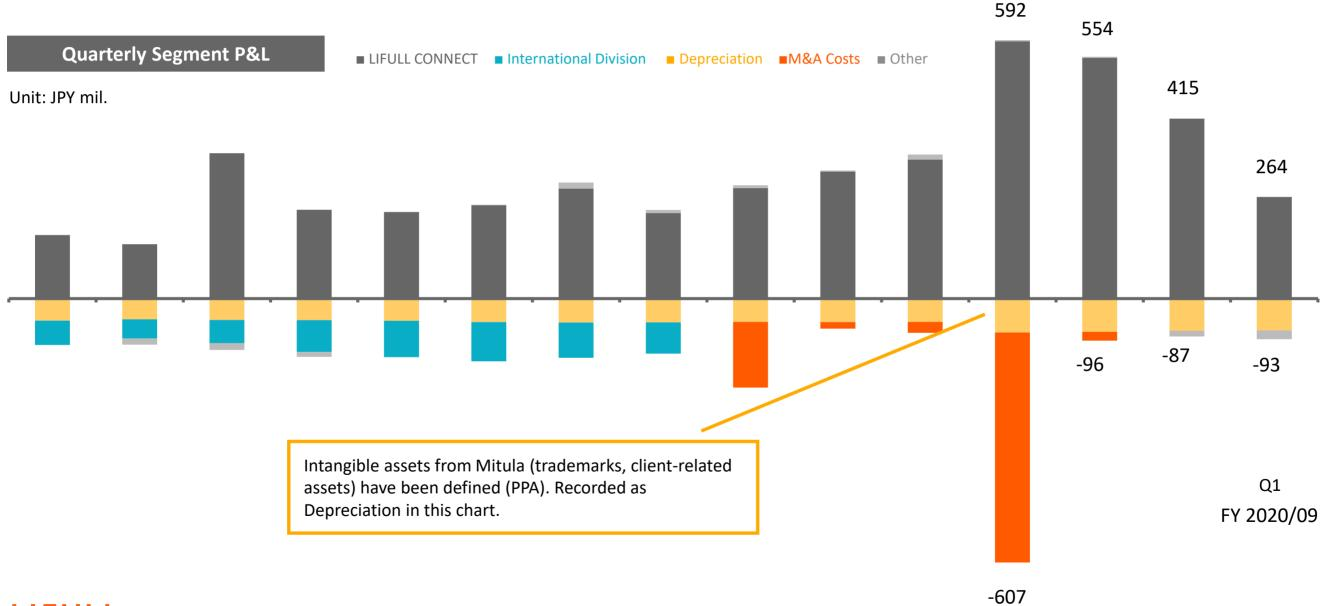




Overseas Segment Results - Segment Profit and Loss (Quarterly Trend) -

Some services under improvement measures

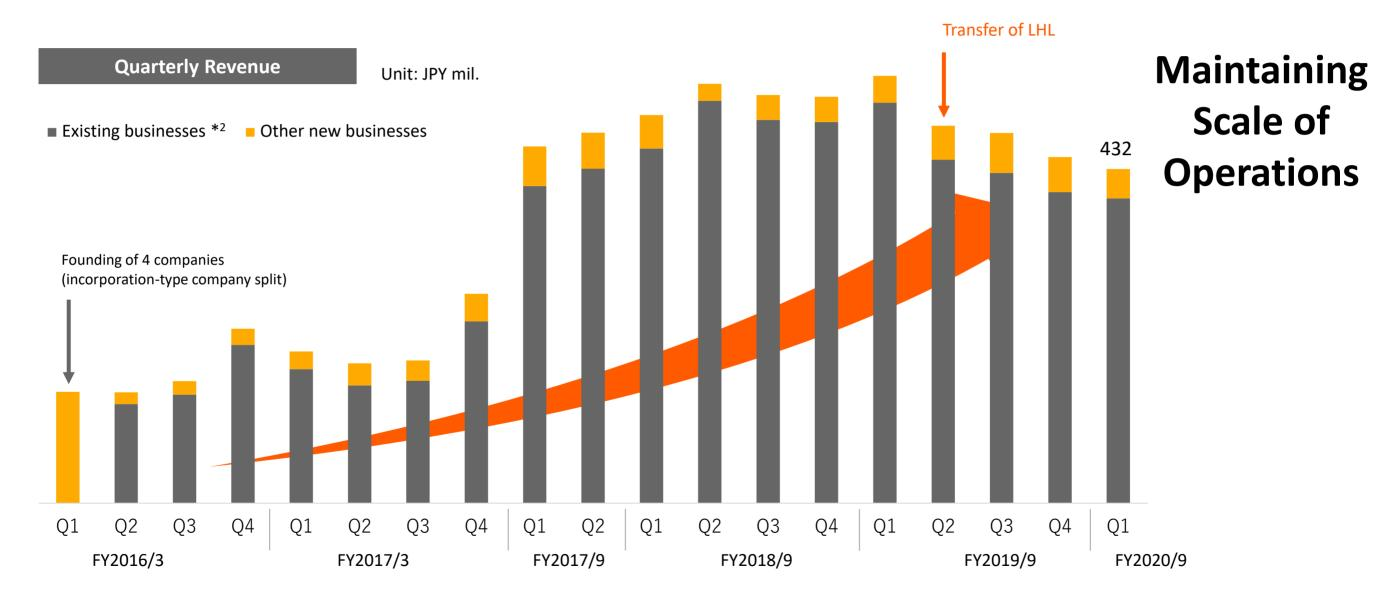
Intangible assets for Mitula have been defined and Depreciation costs determined





Other Businesses – Segment Sales Revenue (Quarterly) –

Without regard to the effects of the transfer of LHL¹, continuing to maintain scale of operations

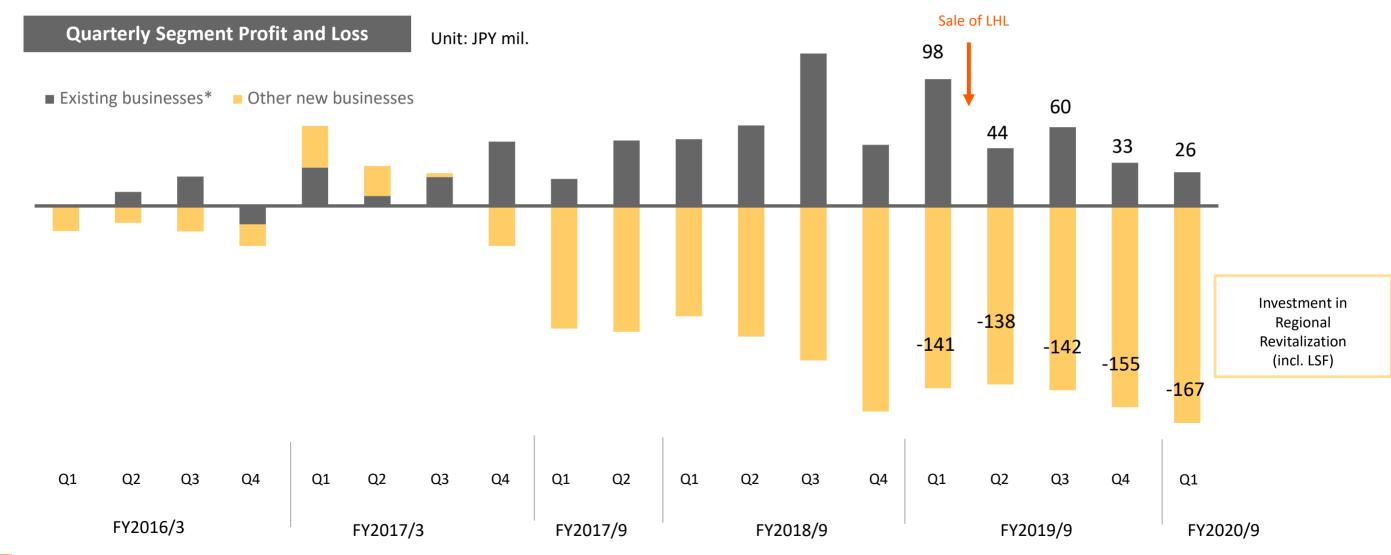




- 1) Founded as a subsidiary of FinTech and transferred to Nippon Life Insurance Company in December 2018.
- 2) Currently comprised of 4 companies: FinTech, MOVE, senior and SPACE

Other Businesses – Segment Profit and Loss (Quarterly) –

Increases investments for the Regional Revitalization Business and smooth progress without regard to the sale of LHL





(Ref.) External Market Data - Monthly-

		2017 (Jan-Dec)	2018 (Jan-Dec)	2019 (Jan-Dec)	Oct-17	Nov-17	Dec-17	Jan-18	Feb-18	Mar-18	Apr-18	May-18	Jun-18	Jul-18	Aug-18	Sep-18	Oct-18	Nov-18	Dec-18	Jan-19	Feb-19	Mar-19	Apr-19	May-19	Jun-19	Jul-19	Aug-19	Sep-19	Oct-19	Nov-19	Dec-19
(1) Number of	Capital Region	35,898	37,132	31,238	2,817	3,366	6,480	1,934	2,490	3,617	2,342	2,462	2,659	2,986	1,502	3,372	2,845	3,461	7,462	1,900	2,313	3,337	1,421	2,206	2,259	1,932	1,819	2,359	2,007	3,293	6,392
(1) Number of	YoY	0.4%	3.4%	-15.9%	-3.0%	24.6%	-7.5%	39.7%	7.8%	6.1%	-14.6%	-5.4%	16.4%	-12.8%	-28.5%	13.2%	1.0%	2.8%	15.2%	-1.8%	-7.1%	-7.7%	-39.3%	-10.4%	-15.0%	-35.3%	21.1%	-30.0%	-29.5%	-4.9%	-14.3%
Apartments for sales	Kinki	19,560	20,958	18,042	1,465	1,582	2,259	1,091	1,818	1,745	1,742	1,480	1,211	1,514	1,378	1,859	1,775	2,585	2,760	1,044	1,281	1,449	852	1,388	1,500	1,788	1,341	1,406	1,271	1,492	3,230
ioi sales	YoY	4.7%	7.1%	-13.9%	16.0%	-19.9%	14.4%	-21.8%	30.4%	10.8%	25.2%	-14.8%	-8.3%	-17.4%	13.4%	-22.3%	21.2%	63.4%	22.2%	-4.3%	-29.5%	-17.0%	-51.1%	-6.2%	23.9%	18.1%	-2.7%	-24.4%	-28.4%	-42.3%	17.0%
(2) Trand of	Capital Region	5,908	5,871	5,980	5,586	5,551	6,019	5,293	6,128	6,220	5,548	6,030	6,244	6,191	5,360	5,136	5,934	6,017	5,896	5,653	6,292	6,552	5,895	6,093	5,964	5,676	6,405	5,991	5,992	5,469	5,87
(2) Trend of Price for	YoY	7.6%	-0.6%	1.9%	3.3%	7.6%	18.5%	-23.4%	5.8%	11.3%	-6.3%	0.8%	10.7%	-5.7%	-7.5%	-11.8%	6.2%	8.4%	-2.0%	6.8%	2.7%	44.3%	6.3%	1.0%	-4.5%	-8.3%	19.5%	16.6%	1.0%	-9.1%	-0.3%
Apartments	Kinki	3,836	3,844	3,866	3,863	3,609	3,913	4,017	3,655	3,695	3,825	3,868	3,578	4,568	3,585	4,043	3,657	3,485	4,167	3,756	3,884	4,404	3,358	4,152	3,364	4,713	3,054	3,448	3,476	3,532	4,253
Apartments	YoY	-2.1%	0.2%	0.6%	-3.2%	-5.1%	-9.4%	20.2%	-2.5%	-7.3%	-0.2%	8.3%	-5.2%	7.1%	1.0%	-3.4%	-5.3%	-3.4%	6.5%	-6.5%	6.3%	19.2%	-12.2%	7.3%	-6.0%	3.2%	-14.8%	-14.7%	-4.9%	1.3%	2.1%
		2017 (Jan-Dec)	2018 (Jan-Dec)	2019 (Jan-Dec)	Oct-17	Nov-17	Dec-17	Jan-18	Feb-18	Mar-18	Apr-18	May-18	Jun-18	Jul-18	Aug-18	Sep-18	Oct-18	Nov-18	Dec-18	Jan-19	Feb-19	Mar-19	Apr-19	May-19	Jun-19	Jul-19	Aug-19	Sep-19	Oct-19	Nov-19	Dec-19
	House for Rent				Oct-17 38,017	Nov-17 37,508		Jan-18 28,251	Feb-18 29,420		•	May-18 31,083				Sep-18 35,350		Nov-18 34,902	Dec-18 30,788				Apr-19 29,511	,	Jun-19 30,645		10 1				
	House for Rent YoY	(Jan-Dec)	(Jan-Dec)	(Jan-Dec)			33,438			29,750	35,447	,	34,884										•	26,164		30,383	29,255	29,414		28,779	27,611
		(Jan-Dec) 419,397	(Jan-Dec) 396,404	(Jan-Dec) 342,289	38,017	37,508	33,438	28,251	29,420	29,750	35,447	31,083	34,884	35,847	35,457	35,350	35,225	34,902	30,788 -7.9%	24,776	27,921	28,413	29,511	26,164	30,645	30,383	29,255 -17.5%	29,414	29,417	28,779 -17.5%	27,612
(3) New build	YoY	(Jan-Dec) 419,397 0.2% 114,830	(Jan-Dec) 396,404 -5.5%	(Jan-Dec) 342,289 -13.7%	38,017 -4.8%	37,508 -2.9%	33,438 -3.0% 7,422	28,251	29,420 -4.6%	29,750 -12.3%	35,447 -2.1%	31,083	34,884	35,847 -1.4% 8,699	35,457 1.4%	35,350 -5.8%	35,225 -7.3%	34,902 -6.9%	30,788 -7.9%	24,776 -12.3%	27,921 -5.1%	28,413	29,511	26,164 -15.8% 9,165	30,645	30,383 -15.2% 8,600	29,255 -17.5% 10,159	29,414	29,417	28,779 -17.5% 7,995	27,611 -10.3% 8,957
(3) New build	YoY Apartment	(Jan-Dec) 419,397 0.2% 114,830	(Jan-Dec) 396,404 -5.5% 110,510	(Jan-Dec) 342,289 -13.7% 117,803	38,017 -4.8% 7,489	37,508 -2.9% 9,052	33,438 -3.0% 7,422 -11.0%	28,251 -10.8% 6,525	29,420 -4.6% 8,267	29,750 -12.3% 7,865	35,447 -2.1% 12,350	31,083 -5.6% 11,861 20.7%	34,884 -3.0% 8,253 -36.2%	35,847 -1.4% 8,699 -4.0%	35,457 1.4% 9,146 0.4%	35,350 -5.8% 8,934	35,225 -7.3% 8,604	34,902 -6.9% 10,460	30,788 -7.9% 9,546	24,776 -12.3% 9,368 43.6%	27,921 -5.1% 9,132	28,413 -4.5% 13,330	29,511 -16.7% 10,480	26,164 -15.8% 9,165 -22.7%	30,645 -12.2% 8,597	30,383 -15.2% 8,600 -1.1%	29,255 -17.5% 10,159 11.1%	29,414 -16.8% 12,022 34.6%	29,417 -16.5% 9,998 16.2%	28,779 -17.5% 7,995 -23.6%	27,611 -10.3% 8,957 -6.2%
(3) New build	YoY Apartment YoY	(Jan-Dec) 419,397 0.2% 114,830 0.2%	(Jan-Dec) 396,404 -5.5% 110,510 -3.8%	(Jan-Dec) 342,289 -13.7% 117,803 6.6%	38,017 -4.8% 7,489 -16.9%	37,508 -2.9% 9,052 9.5%	33,438 -3.0% 7,422 -11.0%	28,251 -10.8% 6,525 -50.2%	29,420 -4.6% 8,267 9.3%	29,750 -12.3% 7,865 -8.0%	35,447 -2.1% 12,350 2.1%	31,083 -5.6% 11,861 20.7%	34,884 -3.0% 8,253 -36.2% 11,903	35,847 -1.4% 8,699 -4.0%	35,457 1.4% 9,146 0.4%	35,350 -5.8% 8,934 3.5%	35,225 -7.3% 8,604 14.9%	34,902 -6.9% 10,460 15.6%	30,788 -7.9% 9,546 28.6%	24,776 -12.3% 9,368 43.6%	27,921 -5.1% 9,132 10.5%	28,413 -4.5% 13,330 69.5%	29,511 -16.7% 10,480 -15.1%	26,164 -15.8% 9,165 -22.7% 11,899	30,645 -12.2% 8,597 4.2%	30,383 -15.2% 8,600 -1.1%	29,255 -17.5% 10,159 11.1% 12,236	29,414 -16.8% 12,022 34.6%	29,417 -16.5% 9,998 16.2%	28,779 -17.5% 7,995 -23.6% 12,705	27,611 -10.3% 8,957 -6.2% 12,427
(3) New build	YoY Apartment YoY House	(Jan-Dec) 419,397 0.2% 114,830 0.2% 138,189	(Jan-Dec) 396,404 -5.5% 110,510 -3.8% 142,393	(Jan-Dec) 342,289 -13.7% 117,803 6.6% 147,522	38,017 -4.8% 7,489 -16.9% 11,861	37,508 -2.9% 9,052 9.5% 12,580	33,438 -3.0% 7,422 -11.0% 11,992 6.6%	28,251 -10.8% 6,525 -50.2% 10,743	29,420 -4.6% 8,267 9.3% 10,560	29,750 -12.3% 7,865 -8.0% 10,957	35,447 -2.1% 12,350 2.1% 12,324 7.1%	31,083 -5.6% 11,861 20.7% 11,944	34,884 -3.0% 8,253 -36.2% 11,903	35,847 -1.4% 8,699 -4.0% 12,004 2.5%	35,457 1.4% 9,146 0.4% 11,953	35,350 -5.8% 8,934 3.5% 11,882	35,225 -7.3% 8,604 14.9% 12,556	34,902 -6.9% 10,460 15.6% 12,561	30,788 -7.9% 9,546 28.6% 13,006	24,776 -12.3% 9,368 43.6% 11,190	27,921 -5.1% 9,132 10.5% 11,844	28,413 -4.5% 13,330 69.5% 11,738	29,511 -16.7% 10,480 -15.1% 12,698	26,164 -15.8% 9,165 -22.7% 11,899 -0.4%	30,645 -12.2% 8,597 4.2% 13,096	30,383 -15.2% 8,600 -1.1% 13,074 8.9%	29,255 -17.5% 10,159 11.1% 12,236	29,414 -16.8% 12,022 34.6% 11,889	29,417 -16.5% 9,998 16.2% 12,726	28,779 -17.5% 7,995 -23.6% 12,705 1.1%	27,611 -10.3% 8,957 -6.2%

		2017 (Jan-Dec)	2018 (Jan-Dec)	2019 (Jan-Dec)	Oct-17	Nov-17	Dec-17	Jan-18	Feb-18	Mar-18	Apr-18	May-18	Jun-18	Jul-18	Aug-18	Sep-18	Oct-18	Nov-18	Dec-18	Jan-19	Feb-19	Mar-19	Apr-19	May-19	Jun-19	Jul-19	Aug-19	Sep-19	Oct-19	Nov-19	Dec-19
	Total		5,359,174			341,825	341,345	328,372	360,501	913,555	761,821	420,739	343,513	393,037	391,505	331,718	414,928	351,216	348,269	336,203	369,900	910,007	767,021	418,489	351,394	418,590	378,793	372,471	392,668	336,866	351,063
(4) Internal	YoY	1.3%	0.8%	0.8%	5.6%	0.8%	2.1%	2.2%	1.4%	-4.7%	1.6%	3.8%	-2.7%	4.7%	2.1%	-3.8%	6.9%	2.7%	2.0%	2.4%	2.6%	-0.4%	0.7%	-0.5%	2.3%	6.5%	-3.2%	12.3%	-5.4%	-4.1%	0.8%
migrants	Only Japanese	4,893,581	4,889,713	4,889,191	350,369	307,861	308,919	296,517	327,575	860,107	712,159	384,355	311,005	355,425	352,992	295,016	368,708	313,252	312,602	302,485	334,916	849,869	705,182	377,454	314,638	376,197	341,164	330,044	346,967	298,343	311,932
	YoY	0.3%	-0.1%	0.0%	4.6%	0.9%	0.5%	0.6%	-0.2%	-5.0%	1.4%	3.6%	-3.2%	3.5%	0.8%	-4.9%	5.2%	1.8%	1.2%	2.0%	2.2%	-1.2%	-1.1%	-1.8%	1.2%	5.8%	-3.4%	11.9%	-5.9%	-4.8%	-0.2%
(5) Japan	Unit : Thousand	Oct. 1, 2016	Oct. 1, 2017	Oct. 1, 2018	Oct-17	Nov-17	Dec-17	Jan-18	Feb-18	Mar-18	Apr-18	May-18	Jun-18	Jul-18	Aug-18	Sep-18	Oct-18	Nov-18	Dec-18	Jan-19	Feb-19	Mar-19	Apr-19	May-19	Jun-19	Jul-19	Aug-19	Sep-19	Oct-19	Nov-19	Dec-19
Population	Total	126,933	126,706	126,443	126,706	126,714	126,995	126,592	126,609	126,493	126,502	126,466	126,509	126,529	126,496	126,417	126,443	126,453	126,435	126,317	126,310	126,248	126,254	126,181	126,252	126,265	126,219	126,150	126,140	126,180	126,150

[Source] (1)(2)Real Estate Economic Institute Co., Ltd. (3)Source: Ministry of Land, Infrastructure, Transport and Tourism (4)(5)Source: Ministry of Internal Affairs and Communications



(Ref.) Domestic Market Environment









01

Number of Real Estate Companies

328,553

(Based on 2017 values from the Japanese Ministry of Finance "Corporate Statistics Monthly Report") *April 1, 2017 - March 31, 2018

02

Number of Licensed Real Estate Agencies

124,451 (108,800 Corporates)

(Based on 2018 values from the Ministry of Land, Infrastructure, Transport and Tourism "Number of Licensed Real Estate Agencies 2018") 03

Number of Offices

352,733

(Based on Ministry of Internal Affairs and Communications "Financial Census" 2015 Values)

04

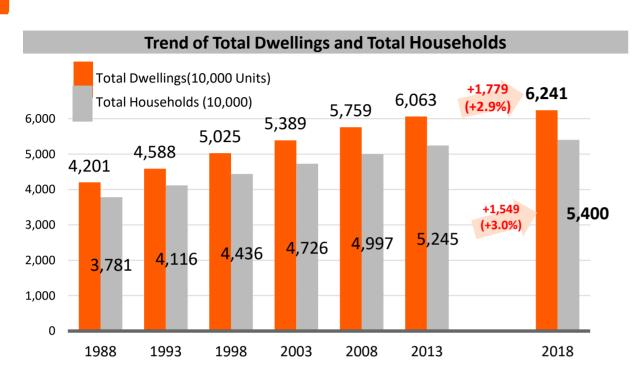
Size of Real Estate Listing Market

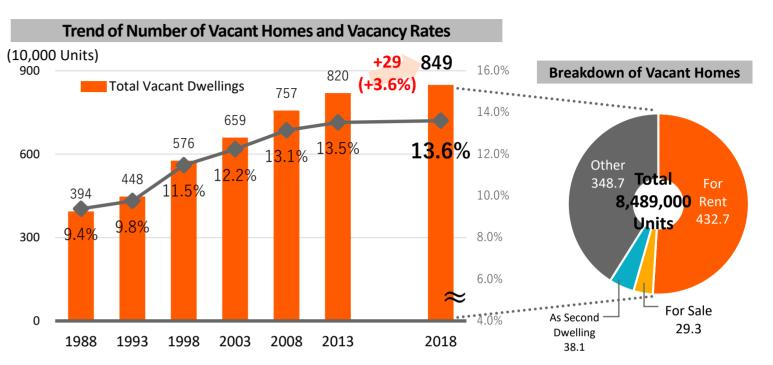
Approx. 900+ billion yen

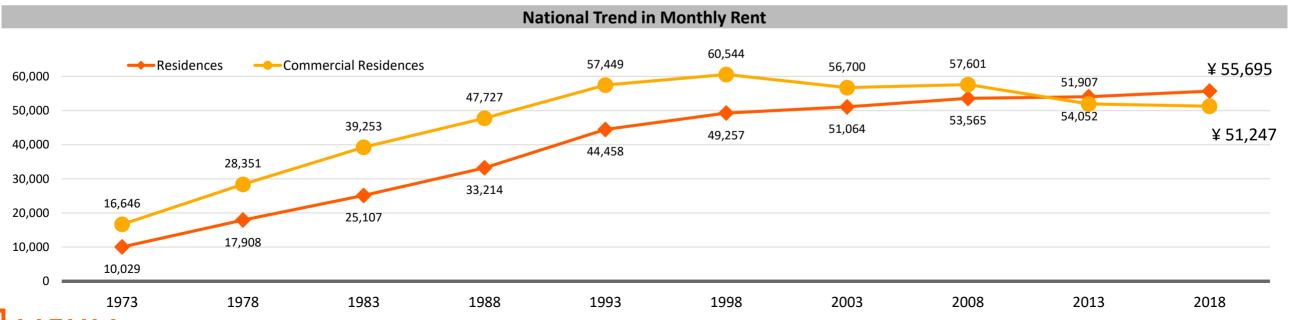
(Based on LIFULL Internal Data)



(Ref.) Base Results of the 2018 Housing and Land Survey (Statistics Bureau of Japan)

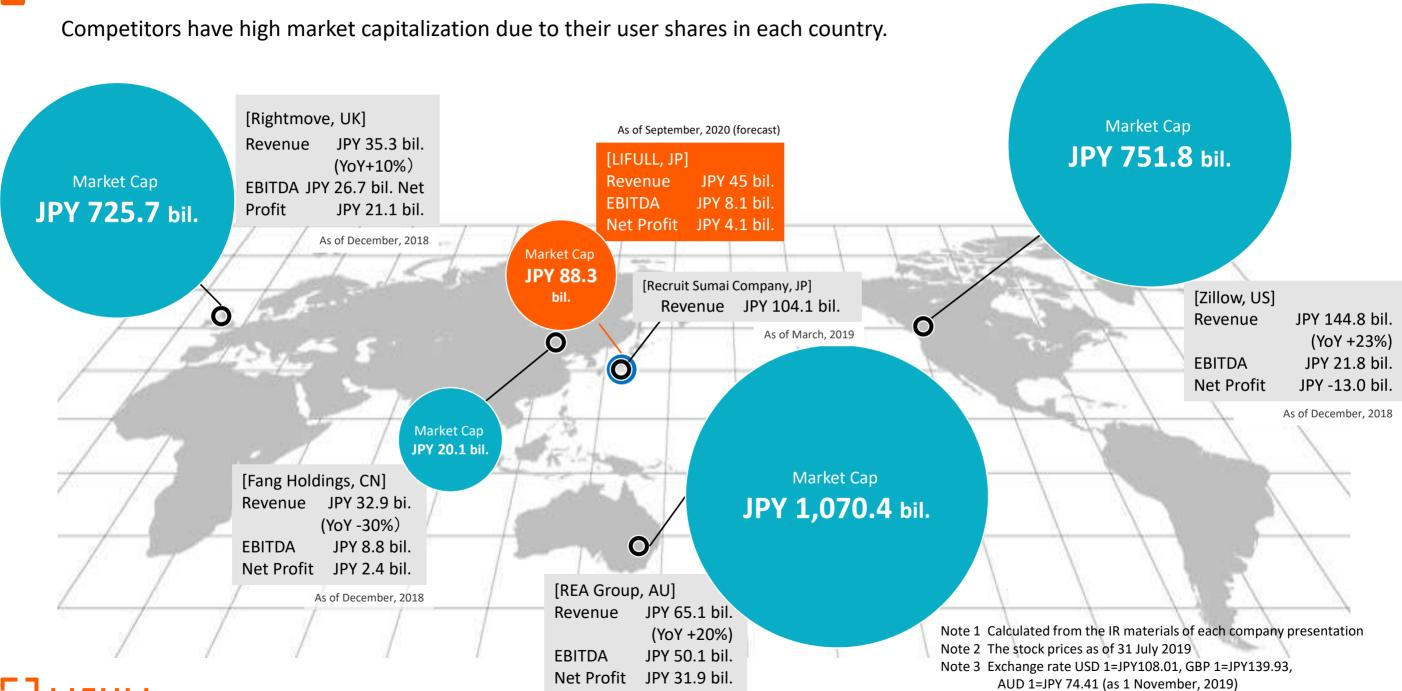








(Ref.) Overseas competitors



As of June, 2019

52

IR Office Information



IR Site

Japanese https://LIFULL.com/ir/

English https://LIFULL.com/en/ir/


₩ E-mail

ir@LIFULL.com

TEL +81-3-6774-1603

(Weekdays 10:00 - 18:00 JST)

Annual Report 2018



Japanese

https://lifull.com/ir/ir-data/fy2018/

English

https://lifull.com/en/ir/irdata/fy2018/

Other Information about LIFULL



Twitter



https://twitter.com/LIFULL Corp



Facebook Page





https://www.facebook.com/LIFULL.corp/

